UNITED STATES DISTRICT COURT FOR THE DISTRICT OF MASSACHUSETTS

UNITED STATES OF AMERICA *ex rel.* JANET HALPIN and SHAWN FAHEY,

Plaintiff,

v.

KINDRED HEALTHCARE, INC., REHABCARE GROUP, INC., d/b/a REHABCARE GROUP THERAPY SERVICES, INC., and REHABCARE GROUP EAST, INC.,

Defendants.

No. 1:11cv12139-RGS

IN CLERKS OFFICE 116 JAN 11 PM 2 CO U.S. DISTRICT COURT DISTRICT OF MASS.

UNITED STATES' AMENDED COMPLAINT IN INTERVENTION

This is an action against defendant rehabilitation therapy provider Kindred HealthCare, Inc., and its RehabCare subsidiaries (collectively, "RehabCare") to recover treble damages, restitution, and civil penalties under the False Claims Act, 31 U.S.C. §§ 3729-33, and the common law for causing RehabCare's skilled nursing facility ("SNF") customers across the United States to submit false claims to Medicare for therapy services that were unreasonable, unnecessary, or unskilled, or that simply did not occur as RehabCare reported them to have occurred. The action further alleges that RehabCare gave one of its largest customers a kickback that caused false claims to Medicare.¹

As detailed below, during the period from January 1, 2009, through September 30, 2013, RehabCare engaged in various schemes to create false records and to cause the submission of false claims for unreasonable, unnecessary, or unskilled therapy, or for therapy that did not occur

¹ The publicly-available version of this Complaint contains redactions pursuant to LR 5.3.

as reported. These schemes included:

- Presumptively placing patients in the highest therapy reimbursement level, rather than relying on individualized evaluations to determine the level of care most suitable for each patient's clinical needs;
- "Ramping," *i.e.*, during the period prior to October 1, 2011, boosting the amount of reported therapy during so-called "assessment reference periods," thereby causing and enabling SNFs to bill for the care of their Medicare patients at the highest therapy reimbursement level, while providing materially less therapy to those same patients outside the assessment reference periods, when the SNFs were not required to report to Medicare the amount of therapy RehabCare was providing to their patients;
- Scheduling and reporting the provision of therapy to patients even after the patients' treating therapists had recommended that they be discharged from therapy;
- Arbitrarily shifting the number of minutes of planned therapy between different therapy disciplines (*i.e.*, physical, occupational, and speech) to ensure targeted therapy reimbursement levels were achieved, regardless of the clinical need for the therapy;
- Providing significantly higher amounts of therapy at the end of a therapy measurement period not due to medical necessity but to reach the minimum time threshold for the highest therapy reimbursement level and thus to cause and enable SNFs to bill for the care of their Medicare patients accordingly, even though the patients were receiving materially less therapy on preceding days;
- Inflating initial reimbursement levels by reporting time spent on initial evaluations as therapy time in violation of the Medicare prohibition on counting initial evaluation time as therapy time;
- Reporting that skilled therapy had been provided to patients when in fact the patients were asleep or otherwise unable to undergo or benefit from skilled therapy, *e.g.*, when a patient had been transitioned to palliative end-of-life care; and
- Reporting estimated or rounded minutes instead of reporting the actual minutes of therapy provided.

RehabCare engaged in some or all of these schemes at SNFs throughout the United States. In addition, RehabCare caused the submission of false claims by some SNFs operated by Life Care Services LLC ("LCS"), based in Des Moines, Iowa, by giving an LCS affiliate a kickback in the

form of the free services of a RehabCare employee stationed at the office of the LCS affiliate.

Jurisdiction and Venue

 This Court has subject matter jurisdiction under 28 U.S.C. § 1345. The Court has supplemental jurisdiction to entertain the common law causes of action under 28 U.S.C. § 1367(a).

2. The Court may exercise personal jurisdiction over the defendants, and venue is appropriate in this Court, under 31 U.S.C. § 3732(a) and 28 U.S.C. § 1391(b), because RehabCare transacts business in this District and caused the submission of false claims in this District.

The Parties

Plaintiff United States, acting through the Department of Health and Human
 Services ("HHS"), administers the Medicare Program, Title XVIII of the Social Security Act, 42
 U.S.C. §§ 1395-1395kkk ("Medicare").

4. Relator Janet Halpin is a resident of Massachusetts.

5. Relator Shawn Fahey is a resident of New Hampshire.

6. Defendant Kindred Healthcare, Inc., is a healthcare services company that, through its subsidiaries, operates various businesses. On June 1, 2011, it merged with RehabCare Group, Inc., d/b/a RehabCare Group Therapy Services, Inc., and RehabCare Group East, Inc., which together now operate as a division of Kindred Healthcare, Inc. According to the 2013 annual report for Kindred Healthcare, Inc., "[a]s of December 31, 2013, [the RehabCare division of Kindred] provided rehabilitative services to 1,806 nursing centers in 45 states." Furthermore, according to that annual report, RehabCare is the "the largest contract therapy company in the United States based upon fiscal 2013 revenues of approximately \$1.0 billion."

The False Claims Act

7. The False Claims Act provides, in pertinent part, that any person who:

(A) knowingly presents, or causes to be presented, a false or fraudulent claim for payment or approval;

(B) knowingly makes, uses, or causes to be made or used, a false record or statement material to a false or fraudulent claim; [or]

• • •

(G) knowingly makes, uses, or causes to be made or used, a false record or statement material to an obligation to pay or transmit money or property to the Government, or knowingly conceals or knowingly and improperly avoids or decreases an obligation to pay or transmit money or property to the Government,

is liable to the United States Government for a civil penalty of not less than \$5,000 and not more than \$10,000, . . . plus 3 times the amount of damages which the Government sustains because of the act of that person.

31 U.S.C. § 3729(a) (2006), as amended by 31 U.S.C. § 3729(a)(1) (West 2010).² For purposes

of the False Claims Act,

(1) the terms "knowing" and "knowingly"

(A) mean that a person, with respect to information -(1) has actual knowledge of the information; (2) acts in deliberate ignorance of the truth or falsity of the information; or (3) acts in reckless disregard of the truth or falsity of the information; and

(B) require no proof of specific intent to defraud.

31 U.S.C. § 3729(b) (2006), as amended by 31 U.S.C. § 3729(b) (West 2010).

² Pursuant to the Federal Civil Penalties Inflation Adjustment Act of 1990, as amended by the Debt Collection Improvement Act of 1996, 28 U.S.C. § 2461 (notes), and 64 Fed. Reg. 47,099, 47,103 (1999), the False Claims Act civil penalties were adjusted to \$5,500 to \$11,000 for violations occurring on or after September 29, 1999.

The Anti-Kickback Statute

8. The federal anti-kickback statute, 42 U.S.C. § 1320a-7b(b), prohibits any person or entity from offering or paying any remuneration, in cash or in kind, directly or indirectly, to induce or reward any person for purchasing, ordering, or recommending or arranging for the purchasing or ordering of federally-funded medical goods or services. "[A] claim that includes items or services resulting from a violation of [the anti-kickback statute] constitutes a false or fraudulent claim for purposes of [the False Claims Act]." 42 U.S.C. § 1320a-7b(g).

9. The Office of the Inspector General of HHS ("OIG") has specifically warned that, "[w]hile the mere placement of an . . . employee in [a customer's] office would not necessarily serve as an inducement prohibited by the anti-kickback statute, the statute is implicated when the [employee] performs additional tasks that are normally the responsibility of the [customer's] office staff." OIG Special Fraud Alert, 59 Fed. Reg. 65,372, 65,377 (Dec. 19, 1994); *see also* OIG Advisory Opinion 98-16 (Nov. 3, 1998) (cautioning that, where a health care vendor assigns an employee to work in a customer's office and the employee provides services that the customer otherwise would have to provide at its own expense, "an inference arises that one purpose of [such an] arrangement is to induce or reward referrals"), *available at*

http://oig.hhs.gov/fraud/docs/advisoryopinions/1998/ao98_16.htm.

The Medicare Program

A. Basic Medicare Coverage Requirements

10. Congress established the Medicare Program in 1965 to provide health insurance coverage for people age 65 or older and for people with certain disabilities or afflictions. *See* 42 U.S.C. §§ 426, 426A.

11. The Medicare program is divided into four "parts" that cover different services. Medicare Part A generally covers inpatient hospital services, home health and hospice care, and skilled nursing and rehabilitation care.

12. Subject to certain conditions, Medicare Part A covers up to 100 days of care in a SNF for a benefit period (*i.e.*, spell of illness) following a qualifying hospital stay of at least three consecutive days. 42 U.S.C. § 1395d(a)(2)(A); 42 C.F.R. § 409.61(b), (c).

13. Among the conditions that Medicare imposes on its Part A SNF benefit are that: (1) the patient requires skilled nursing care or skilled rehabilitation services (or both) on a daily basis, (2) the daily skilled services must be services that, as a practical matter, can only be provided in a skilled nursing facility on an inpatient basis, and (3) the services are provided to address a condition for which the patient received treatment during a qualifying hospital stay or that arose while the patient was receiving care in a skilled nursing facility (for a condition treated during the hospital stay). 42 U.S.C. § 1395f(a)(2)(B); 42 C.F.R. § 409.31(b).

14. Medicare requires that a physician or certain other practitioners certify that these conditions are met at the time of a patient's admission to the SNF and re-certify the patient's continuing need for skilled rehabilitation therapy services at regular intervals thereafter. *See* 42 U.S.C. § 1395f(a)(2)(B); Medicare General Information, Eligibility, and Entitlement Manual, Ch. 4, § 40.3.

15. To be considered "skilled," a service must be "so inherently complex that it can be safely and effectively performed only by, or under the supervision of, professional or technical personnel," 42 C.F.R. § 409.32(a), such as physical therapists, occupational therapists, or speech pathologists. *See* 42 C.F.R. § 409.31(a).

16. Skilled rehabilitation therapy generally does not include personal care services, such as the general supervision of exercises that have already been taught to a patient or the performance of repetitious exercises (*e.g.*, exercises to improve gait, maintain strength or endurance, or assistive walking). *See* 42 C.F.R. § 409.33(d). "Many skilled nursing facility inpatients do not require skilled physical therapy services but do require services, which are routine in nature. Those services can be performed by supportive personnel; e.g. aides or nursing personnel" Medicare Benefit Policy Manual, Chapter 8, § 30.4.1.1.

17. Medicare Part A covers only those services that are "reasonable and necessary for the diagnosis or treatment of illness or injury." *See* 42 U.S.C. § 1395y(a)(1)(A). In the context of skilled rehabilitation therapy, this means that the services furnished must be consistent with the nature and severity of the patient's individual illness, injury, or particular medical needs; must be consistent with accepted standards of medical practice; and must be reasonable in terms of duration and quantity. *See* Medicare Benefit Policy Manual, Ch. 8, § 30.

18. In order to make it possible to assess whether services are reasonable and necessary, and therefore eligible for reimbursement, Medicare rules require proper and complete documentation of the services rendered to beneficiaries. In particular, the Medicare statute provides that:

no such payments shall be made to any provider unless it has furnished such information as the Secretary may request in order to determine the amounts due such provider under this part for the period with respect to which the amounts are being paid or any prior period.

42 U.S.C. § 1395g(a).

19. In order to submit claims to Medicare, each SNF must submit a Medicare Enrollment Application in which the SNF certifies, among other things, that:

I agree to abide by the Medicare laws, regulations and program instructions that apply to this provider. . . . I understand that payment of a claim by Medicare is conditioned upon the claim and the underlying transaction complying with such laws, regulations, and program instructions (including, but not limited to, the Federal anti-kickback statute and the Stark law), and on the provider's compliance with all applicable conditions of participation in Medicare.

See CMS Form 855A.

B. Medicare Reimbursement for SNF Care

20. Under its prospective payment system ("PPS"), Medicare pays a SNF a daily rate for each day of skilled nursing and rehabilitation services provided to a patient. *See* 63 Fed. Reg. 26,252, 26,259-60 (May 12, 1998). The rate is based, in part, on the patient's anticipated "need for skilled nursing care and therapy." *Final Rule for Medicare Program's Prospective Payment System and Consolidated Billing for Skilled Nursing Facilities*, 64 Fed. Reg. 41,644 (July 30, 1999). Specifically, the daily PPS rate that Medicare pays a SNF depends on the Resource Utilization Group ("RUG") to which a patient is assigned, and each distinct RUG is intended to reflect the anticipated costs associated with providing nursing and rehabilitation services to beneficiaries with similar characteristics or resource needs. There are five general rehabilitation RUG levels for those beneficiaries that require rehabilitation therapy: Rehab Ultra High (known as "RU"), Rehab Very High ("RV"), Rehab High ("RH"), Rehab Medium ("RM"), and Rehab Low ("RL").

21. The rehabilitation RUG level to which a patient is assigned depends upon the number of skilled therapy minutes and the number of therapy disciplines the patient received during a seven-day assessment reference period (also known as the "look back period"). The chart below reflects the requirements for the five general rehabilitation RUG levels and the corresponding daily reimbursement ranges during federal fiscal year 2011:

Rehabilitation RUG Level	Requirements to Attain RUG Level	Daily Reimbursement Range ³
Ultra High (RU)	at least 720 minutes per week total therapy combined from at least two therapy disciplines; one therapy discipline must be provided at least 5 days per week	\$512.75 - \$869.42
Very High (RV)	Between 500 and 719 minutes per week total therapy; one therapy discipline must be provided at least 5 days per week	\$466.28 - \$786.66
High (RH)	Between 325 and 499 minutes per week total therapy; one therapy discipline must be provided at least 5 days per week	\$375.71 - \$722.91
Medium (RM)	Between 150 and 324 minutes per week total therapy; therapy must be provided at least 5 days per week but can be any mix of disciplines	\$324.26 - \$668.30
Low (RL)	minimum 45 minutes per week total therapy; therapy must be provided at least 3 days per week but can be any mix of disciplines	\$263.76 - \$431.05

74 Fed. Reg. 40,288, 40,332 (Aug. 11, 2009); 75 Fed. Reg. 42,886, 42,894 (July 22, 2010).

22. The Ultra High RUG level is "intended to apply only to the most complex cases requiring rehabilitative therapy well above the average amount of service time." 63 Fed. Reg. 26,252, 26,258 (May 12, 1998). In announcing the final PPS rule for SNFs, the Centers for Medicare and Medicaid Services ("CMS") further explained that the RUG system "uses minimum levels of minutes per week as qualifiers These minutes are minimums and are not to be used as upper limits for service provision. . . . Any policy of holding therapy to the bare minimum, regardless of beneficiary need, is inconsistent with the statutory requirements . . . and will result in poor outcomes, longer lengths of stay, and a degradation in the facility's quality of care." 64 Fed. Reg. 41,644, 41,662 (July 30, 1999).

³ These rates were for SNFs in urban areas. The specific reimbursement amount within each range depended on additional factors, including the patient's ability to perform certain activities of daily living such as eating and toileting, and the patient's need for extensive services such as intravenous treatment, or ventilator or tracheostomy care.

23. A nursing facility must determine each patient's RUG as of specific "assessment reference dates" ("ARDs"), and the RUG as of the ARD then determines the daily reimbursement rate prospectively for a specific timeframe. As of 2011, the Medicare assessment schedule was as follows:

RUG Assessment Type	Assessment Reference Date Window (including grace days)	Medicare Payment Days Determined by RUG
5 day	Days 1-8	Days 1-14
14 day	Days 11-19	Days 15-30
30 day	Days 21-34	Days 31-60
60 day	Days 50-64	Days 61-90
90 day	Days 80-94	Days 91-100

76 Fed. Reg. 26,364, 26,389 (May 6, 2011).

24. SNFs report therapy treatment times for each assessment reference period on a Minimum Data Set ("MDS") form that is completed as of each ARD in a patient's stay. *See* 64 Fed. Reg. at 41,661; 42 C.F.R. § 413.343. Prior to October 1, 2010, a SNF would electronically transmit the MDS form to a state's health department or other appropriate agency, which in turn would transmit the data to CMS. 42 C.F.R. § 483.20(f)(3) (2008); 42 C.F.R. § 483.315(h)(1)(v) (2008). Since October 1, 2010, SNFs transmit the data directly to CMS. 42 C.F.R. § 483.20(f)(3). Completion of the MDS is a prerequisite to payment under Medicare. *See* 63 Fed. Reg. at 26,265. The MDS form requires a certification by the provider stating, in part: "To the best of my knowledge, this information was collected in accordance with applicable Medicare and Medicaid requirements. I understand that this information is used as a basis for ensuring that residents receive appropriate and quality care, and as a basis for payment from federal funds." MDS Versions 2.0 and 3.0 for Nursing Home Resident Assessment and Care

Screening. A patient's RUG information is also incorporated into the Health Insurance Prospective Payment System ("HIPPS") code, which Medicare uses to determine the payment amount owed to the nursing facility. The HIPPS code must be included on the CMS-1450 form, which SNFs submit monthly to Medicare via intermediaries known as Medicare Administrative Contractors that process and pay Medicare claims. Medicare Claims Processing Manual, Ch. 25, § 75.5.

25. Prior to the commencement of therapy in any discipline, a therapist certified in that discipline must evaluate the patient and develop a treatment plan that is approved by a physician. *See* 64 Fed. Reg. at 41,660-61; 42 C.F.R. §§ 409.17, 409.23. The therapy time-reporting rules make clear that "[t]he time it takes to perform the formal initial evaluation and develop the treatment goals and the plan of treatment may not be counted as minutes of therapy received by the beneficiary." 64 Fed. Reg. at 41,661; *see also* RAI Manual, Ch. 3 at O-19 (Oct. 2014) ("The therapist's time spent on documentation or on initial evaluation is not included."). HHS has explained that "[t]his policy was established because we do not wish to provide an incentive for facilities to perform initial evaluations for therapy services for patients who have no need of those specialized services." 64 Fed. Reg. at 41,661. The purpose, however, is not to deprive providers of compensation for performing initial evaluations, because "the cost of the initial assessment is included in the payment rates for all Medicare beneficiaries in covered Part A SNF stays." *Id.* at 41661-62.

26. Concurrent therapy is the treatment of two residents at the same time who are not performing the same or similar activities. *See* 74 Fed. Reg. at 40,315. Until October 1, 2010, if a therapist provided 60 minutes of concurrent therapy to two beneficiaries at the same time, a SNF could attribute 60 minutes to each patient when determining each patient's RUG level.

Effective October 1, 2010, CMS began requiring SNFs to divide the amount of time spent administering concurrent therapy between the two beneficiaries serviced; thus, if 60 minutes of concurrent therapy were provided, the SNF could attribute only 30 minutes to each beneficiary. *Id.* at 40,318-19.

27. In group therapy, a single therapist conducts the same or similar therapy exercises with two to four beneficiaries at the same time. *See* 76 Fed. Reg. 48,486, 48,516 (Aug. 8, 2011) (clarifying that, after October 1, 2011, group therapy must be planned for four patients). Group therapy should be initiated only after determining that the patient can benefit from therapy provided in a group setting and that the group therapy provided is necessary and appropriate for the patient. 76 Fed. Reg. at 48,514. "Therapists should document how the prescribed type and amount of group therapy will meet the patient's needs and assist the patient in reaching the documented goals." *Id*.

28. Until October 1, 2011, the therapy time-reporting rules contemplated that, if a therapist were to provide treatment to a group of up to four beneficiaries, "then it is appropriate to report the full time as therapy for each patient . . . [so long as] no more than 25 percent of the minutes reported in the MDS [for each therapy discipline] may be provided in a group setting." 64 Fed. Reg. 41,644, 41,662. Thus, for example, if a physical therapist conducted a 60 minute treatment session with four patients, the relevant MDS form for each of those patients could reflect the 60 minute treatment session. If, however, the MDS form for a particular patient reported a total of 200 minutes of physical therapy during the assessment reference period, then the SNF could not count more than 50 minutes (*i.e.*, 25 percent of 200) of group therapy toward that total. To the extent the patient had received more than 50 minutes of group therapy during the assessment reference period, those additional minutes could not be reflected on the MDS

form. Effective October 1, 2011, the group therapy time-reporting rules changed: under the new rules, group therapy must be intended for four patients, and the relevant MDS form for each of those patients should reflect one-fourth of the total time spent by the therapist in the group session. *See* 76 Fed. Reg. at 48,513-14.

29. Effective October 1, 2011, the Medicare rules further imposed a requirement that SNFs report a so-called Change of Therapy ("COT") if, after an assessment for a particular patient, "the intensity of therapy (that is, the total reimbursable therapy minutes . . .) changes to such a degree that it . . . no longer reflect[s] the RUG[] classification and payment assigned" for that patient. 76 Fed. Reg. at 48,518. Specifically, at the end of each 7-day period after an assessment, if the therapy delivered during that period does not match the last reported RUG, then the SNF must report the actual level of therapy being delivered in a COT, and the reimbursement for that patient's care will be adjusted accordingly. *See id.* at 48,518-26. For practical purposes, this change turned every week into a new look back period.

<u>RehabCare's Relationships with SNFs</u>

30. SNFs contract with RehabCare to provide rehabilitation therapy services to their patients and SNFs submit claims to Medicare based, in part, on the amount of therapy that RehabCare claims to have provided.

31. For Medicare Part A patients, the SNFs' contracts with RehabCare typically provide that the SNF will pay RehabCare a specified amount per day per patient, with the amount depending on the RUG level of the patient. For example, RehabCare's October 2011 contract with one SNF provided that the SNF would pay RehabCare **\$** per day for each Medicare Part A patient in the Ultra High RUG category, **\$** per day for each patient in the

Very High RUG category, **\$** per day for each patient in the High RUG category, etc. A copy of that contract is attached as Exhibit 1.

32. In marketing its services to SNFs, RehabCare typically prepares a pro forma that compares the facility's current Medicare Part A revenue and percentage of Medicare Part A days at the Ultra High RUG level with Medicare Part A revenue and the percentage of Medicare Part A days at the Ultra High RUG level that RehabCare predicts it can realize for the SNF.

RehabCare Practices That Caused False Claims For Unreasonable, Unnecessary, Or <u>Unskilled Therapy Services, Or For Therapy That Was Not Provided As Reported</u>

General Therapy Scheduling Practice

33. At each RehabCare-served SNF, RehabCare typically employed an on-site manager known as a Program Director, physical therapists, physical therapist assistants, occupational therapists, occupational therapy assistants, speech-language pathologists, and rehabilitation technicians. State laws required that the therapists and therapist assistants be certified. The rehabilitation technicians typically were not state-certified clinicians. The Program Directors often were state-certified therapists or therapy assistants, but sometimes were uncertified technicians. Program Directors reported to Area Directors of Operations, who oversaw the rehabilitation programs in a number of skilled nursing facilities in a geographic region and reported to Regional Directors of Operations or Regional Vice Presidents.

34. Although RehabCare licensed therapists conducted the initial evaluations of each new SNF patient, the plans of care prepared by the therapists did not specify the number of minutes of therapy a patient should receive. Instead, the RehabCare Program Directors and/or the technicians set the daily therapy schedules for the therapy personnel and the SNF patients receiving therapy. Typically, the Program Directors and/or the technicians determined a planned ARD and RUG for each patient and then plotted the schedules out into the future so that the

planned RUG would be achieved by the next planned ARD. Although each assessment reference period has a window of potential ARDs and the actual ARD need not be selected until the end of the window, RehabCare directed its Program Directors to plan for a specific ARD in advance. By way of example, attached as Exhibit 2 is a July 25, 2012, e-mail from a RehabCare Area Director, Carla DiGregorio-Wolfe, who was then serving as an acting Program Director at the Wingate at Haverhill SNF. In the e-mail, Ms. DiGregorio-Wolfe advised that she had "set [patient] [114 d[ay] ARD for 8/10" and that she "had to move" the 14-day ARD of another patient, "[114 d[ay]]. Thus, although the SNF ultimately would report to Medicare the ARD and the minutes of therapy provided as of that date, RehabCare generally determined those data points.

35. The Program Directors and technicians used computer software to assist in plotting the schedules. Beginning in 2010, RehabCare used a scheduling software program called "Smart." RehabCare distributed to each of its Program Directors a manual on how to manage therapy resources and use Smart. A copy of that manual is attached as Exhibit 3.

Focus on Increasing Percentage of Rehabilitation Patients Billed at the Ultra High RUG Level

36. RehabCare used several numerical metrics, called "Key Performance Indicators" or "KPIs," to evaluate each of its Program Directors. One of those metrics was "RU%," the percentage of therapy days billed at the Ultra High RUG level in any given period. In some instances, RehabCare gave its Program Directors specific RU% targets. For example, for Christopher Grant, the RehabCare Program Director at the Ferncliff SNF in Rhinebeck, New York, RehabCare set an RU% target of 70% in 2012. A copy of the document reflecting this target is attached as Exhibit 4.

37. In order to increase the RU%, RehabCare encouraged its Program Directors to plan an Ultra High RUG for each new SNF patient, regardless of clinical need for care at that level of intensity. An example of a patient who received treatment immediately at the Ultra High RUG, without any clinical justification, is a patient at the Heritage Oaks SNF in was a 92-year-old female, long-term resident of the SNF with Arlington, Texas. dementia and severe cognitive deficiencies. She was hospitalized in June of 2011 for a urinary tract infection and dehydration. Upon discharge from the hospital, she was readmitted to the SNF and the SNF then billed Medicare Part A for her care at the Ultra High RUG level through August 15, 2011. Both before and after hospitalization, required maximal assistance with bed mobility and transfers. Although there was no indication that the urinary tract infection, dehydration, or hospital stay had decreased her level of functioning, RehabCare provided her with physical therapy for nearly a month before discharging her with no improvement. Similarly, she was provided occupational and speech therapy even though the therapists noted that she was already at her prior level of functioning when they initially evaluated her. The SNF's claim for the treatment of at the Ultra High level was false because care at that level of intensity was not reasonable and necessary. Data reflecting that claim is included in Exhibit 5.

38. At the Ferncliff SNF, if a Medicare Part A patient was admitted for physical and occupational therapy, the RehabCare Program Director, Mr. Grant, almost always would plan for the patient to receive 72 minutes of each of these two therapy disciplines on each weekday, so that the total weekly therapy time was exactly 720 minutes, the minimum amount necessary to report an Ultra High RUG. There was no clinical basis for this practice, and, indeed, Mr. Grant consistently scheduled lower amounts of daily therapy for patients who were covered by

insurance less generous than Medicare Part A.

39. Likewise, at the Terence Cardinal Cooke SNF in New York, if a Medicare Part A patient was admitted for physical and occupational therapy, the Program Director, Karen Wiedner, almost always would plan for the patient to receive 72 minutes of each of these two therapy disciplines on each weekday, so that the total weekly therapy time was exactly 720 minutes. Even before patients were evaluated to determine their therapy needs and tolerances, Ms. Wiedner directed therapists to report having provided 72 minutes of therapy per day per discipline. Thus, in one memorandum distributed to therapists at Terence Cardinal Cooke, the physical therapy supervisor working under Ms. Wiedner wrote: "If the pt will be on PT 5xwk, you must do 72 min Tx day of eval."⁴ A copy of this memorandum is attached as Exhibit 6. For example, prior to the initial physical therapy evaluations of patients first day of physical therapy on June 22, 2013) (first day of physical therapy on April 25, (first day of physical therapy on May 9, 2013), and 2013), first day of physical therapy on April 19, 2013), Ms. Wiedner directed that physical therapists treat each of these patients for 72 minutes on their respective first days of therapy. Because there were no determinations of clinical justification for the amount of physical therapy purportedly provided on those dates, and because counting those minutes led Terence Cardinal Cooke to bill for unreasonable and unnecessary care at a higher RUG level than it otherwise would have, the associated claims for these treatments were false. Data reflecting the claims for each of the aforementioned patients is included in Exhibit 5. Moreover, as at the Ferncliff SNF, Ms. Weidner consistently directed therapists to provide lower amounts of daily therapy for

⁴ *I.e.*, "If the patient will be on physical therapy 5 times per week, you must do 72 minutes of therapy on the day of evaluation."

patients who were covered by insurance less generous than Medicare Part A.

40. As some Program Directors acknowledged, presumptively planning an Ultra High RUG for a patient not only was untethered to clinical need, but also had the potential to be harmful for patients who could not tolerate that level of therapy. For example, in an e-mail dated November 28, 2012, a RehabCare Program Director at the Wingate SNF in Needham, Massachusetts, advised her manager that "we are continuing to rug all new residents into RU level upon admission" and then added that for some patients this was "really not clinically appropriate (we have had a lot of residents that are so medically compromised/hospice type level and have been difficult to get to the higher levels)." A copy of this e-mail is attached as Exhibit 7.

41. RehabCare's constant direction to achieve ever higher Ultra High RUG percentages at times further led its managers to encourage therapists to claim that they were providing skilled therapy when in fact they were providing only palliative care (*e.g.*, rubbing the back of a sleeping patient, or holding the hand of a patient near death), writing progress notes, or doing nothing patient-related at all.

42. In some instances, RehabCare purportedly provided rehabilitation therapy that was inherently unnecessary because the patients were near death. For instance, patient was an 85-year-old woman with coronary artery disease who was admitted to the Horizons Living & Rehab Center in Brunswick, Maine, on August 18, 2011. Despite significant recent cardiac and pulmonary decline, and despite the patient's own expressed belief that she would not be able to return home, the RehabCare Program Director scheduled for enough therapy to bill at the Ultra High RUG level. As one RehabCare therapist from the Horizons SNF later noted, "I don't think that clinical was ever even an issue for determining

high minutes or low minutes.... [C]linical reasoning was not the determinant for minutes on any day [at Horizons]." After was put on therapy at an Ultra High level, nurses at Horizons noted that had significant shortness of breath at times and was fatigued after therapy. On September 15, 2011, a day during which she supposedly received more than three hours of therapy (and which was also the last day of an assessment reference period),

declined to eat dinner and, according to the nursing notes, said "this was it" and elected end-of-life "comfort care." Morphine was ordered to make comfortable. Even though was dying, RehabCare purportedly continued to provide therapy to her for each of the next five days, including 39 minutes of occupational therapy on September 20, 2011, the day she died. The rehabilitation therapy that RehabCare purportedly provided to after she was put on end-of-life palliative care was unreasonable and unnecessary, and Horizon's resulting claim for sector 's care during that period was false. Data reflecting that claim is included in Exhibit 5.

43. Similarly, at the Ferncliff SNF in Rhinebeck, New York, the RehabCare Program Director repeatedly directed the continuation of therapy for patients who were near death and could not tolerate or benefit from skilled therapy. One Ferncliff therapy assistant testified that, when he resisted providing therapy to a female Medicare Part A patient who was dying, the Program Director told him to "make her feel comfortable and stuff." Thus, when the therapy assistant received directives to provide 72 minutes of therapy per day to patients who were dying, he would "sometimes . . . sit up there and you know, hold their hand or something like that."

Focus on Utilization

44. Another RehabCare Key Performance Indicator was the "Utilization Factor" for

treatment of Medicare Part A patients at each Program Director's facility. The RehabCare Program Director manual defined the Utilization Factor as "[c]apped minutes by RUG level divided by Treatment minutes." *See* Exhibit 3 at KHC_RHB0181714. The manual explained that the "capped minutes by RUG level" was the minimum minutes threshold for each RUG, *i.e.*, 720 minutes for Ultra High, 500 minutes for Very High, etc. When asked why the manual used the term "capped," notwithstanding CMS's caution that the RUG minutes thresholds "are not to be used as upper limits for service provision" (64 Fed. Reg. at 41,662), RehabCare's Director of Compliance, Lorrie Mercer, testified that "capped" was "not a term that I would use" and that "capped can imply some negative things." *See* Exhibit 8 at 125-126.

45. In order to incentivize Program Directors to save labor costs, RehabCare's Program Director manual dated December 2010 specified that the company's "Target" for the Medicare Part A Utilization Factor was "1.0." Such a Utilization Factor would be achieved if, for example, therapists delivered exactly 720 minutes of individual therapy to a patient who was classified in the Ultra High RUG at the end of an assessment reference period.

46. A utilization target of 1.0 meant that RehabCare was encouraging its Program Directors to schedule each patient to receive exactly the minimum number of minutes necessary to achieve the RUG planned for that patient during each assessment reference period, thereby openly flouting CMS's warning that "[a]ny policy of holding therapy to the bare minimum, regardless of beneficiary need, is inconsistent with the statutory requirements . . . and will result in poor outcomes, longer lengths of stay, and a degradation in the facility's quality of care." 64 Fed. Reg. at 41,662. When asked how RehabCare's utilization metric affected the scheduling of therapy, a former RehabCare Area Director (one level above a Program Director), testified that:

We needed to stay – [our] Med A utilization target was always 1.0 or higher. 1.0, meaning that you provided exactly 720 or 500 minutes. So that was your target.

If you fell below that, that means you over-provided and that was frowned upon....

Another RehabCare Area Director conveyed the same corporate direction in an e-mail dated March 3, 2010, to a Program Director: "Please also sure [*sic*] up your [Medicare Part A] utilization as anything less than 1.0 means you are over-providing minutes on the [Medicare Part A] patients." A copy of this e-mail is attached as Exhibit 9. Similarly, during a call with her Program Directors on June 18, 2012, RehabCare Area Director Carla DiGregorio-Wolfe warned one Program Director that his "utilization is trending down the last three months . . . so it looks like you're delivering too many minutes which is gonna kill you in the long run." In 2012, a RehabCare Regional Vice President went so far as to propose that RehabCare Program Directors participate in a version of the movie "Hunger Games" where "all tributes will be eliminated if their [Medicare Part A] utilization is not at 1.0 or greater." A copy of the e-mail containing this proposal is attached as Exhibit 10.

47. RehabCare's Director of Clinical Operations, Glenda Mack, conceded in later testimony that she "d[id not] believe it [a 1.0 utilization factor] should be a target" because, among other things, "you're not taking anything about the patient into consideration." *See* Exhibit 11 at 197-98. Despite her view that the 1.0 utilization target was improper, Ms. Mack could not say whether, as of the date of her testimony in May 2014, RehabCare continued to list that target in written materials provided to its Program Directors. *See id.* at 199. Ms. Mack further testified that it was only after RehabCare received a subpoena from the Department of Justice that she made a request to change the term "capped minutes" to the term "threshold minutes." *See id.* at 201.

48. Especially prior to October 1, 2011, when COTs were introduced and changes were made to the way group therapy minutes were counted, RehabCare managers sometimes

targeted utilization factors even higher than 1.0. For example, in an e-mail dated January 19, 2011, RehabCare Area Director Stacy Shull told her Program Directors: "Remember KPI goals for the whole region: part A util[ization] rate [is] 1.1...." A copy of this e-mail is attached as Exhibit 12. In order to achieve a utilization rate of 1.1 for a particular patient at the Ultra High level (with a 720 minute minimum threshold at each ARD), RehabCare would have to deliver, on average, only 655 minutes per week of individual therapy during his or her stay. Thus, RehabCare's utilization targets of 1.0 and higher not only encouraged providing the minimum number of minutes necessary to achieve the planned RUG during each assessment reference period, they also encouraged RehabCare Program Directors to schedule less intensive therapy for patients who were not in assessment reference periods. This is the practice of "ramping" (also known as "rollercoastering," "moguling," or "suspension bridging"), whereby RehabCare would provide a patient with enough therapy to achieve the planned RUG during an assessment reference period, provide less intensive therapy to that patient in the following days, and then, without any clinical justification, provide more intensive therapy to that patient during the next assessment reference period. For example, if a patient had a 35-day stay with ARDs on days 7, 14, 28, and the patient received 720 minutes of therapy during the seven days leading up to each ARD but only 500 minutes of therapy per week outside out those assessment reference periods, then the RehabCare Medicare Part A utilization factor for that patient would be 1.14

 $\left(\frac{720+720+720+720+720}{720+720+500+500}\right) = 1.14$), above the target of 1.1 that RehabCare set in 2011. Prior to October 1, 2011, Program Directors also could increase their facilities' utilization rates by providing group therapy, including by providing group therapy more than 25 percent of the time when a patient was outside assessment periods.

49. RehabCare distributed rankings of its Area Directors based on the utilization

factors that their Program Directors achieved. An example of such a ranking is attached as Exhibit 13. As the example shows, many Program Directors were able to achieve utilization factors of greater than 1.0.

50. When RehabCare Program Directors did not achieve a Medicare Part A utilization factor of at least 1.0, their managers followed up with them. For example, on April 18, 2010, RehabCare Area Director Brian Sloane sent one of his Program Directors, Amir Tariq, a "KPI [Key Performance Indicator] Tracker," which set his Medicare Part A utilization target at between "1.00[] to 1.20[]." A copy of this e-mail is attached as Exhibit 14. After noting that Mr. Tariq's Medicare Part A utilization factor so far that month was .96, below the minimum target of 1.0, Mr. Sloane admonished Mr. Tariq, explaining that "You are over-providing minutes on your [Medicare Part A patients]." Id. Mr. Tariq apparently took this admonition to heart; the following month, he managed to increase the Medicare Part A utilization factor at his facility, Brighton Gardens of Bellaire, to 1.14. In a June 13, 2010, e-mail regarding "financials," RehabCare's Regional Vice President, Jean Maes, congratulated Mr. Tariq, but implored him to "try hard to keep this at or > 1.00." A copy of this e-mail is attached as Exhibit 15. In a prior email, Ms. Maes had made clear to Mr. Tariq why it was so critical to RehabCare's "financials" that the Medicare Part A utilization factor stay above 1.0: "It's an important KPI because we don't get paid for mins over the cap but we have to pay the labor." A copy of this e-mail is attached as Exhibit 16. By February 2011, RehabCare had increased the Medicare Utilization goal at Brighton Gardens and other Texas facilities to 1.16. A copy of the document reflecting this revised goal is attached as Exhibit 17.

51. RehabCare's Smart scheduling system also promoted ramping by prioritizing the planning of minutes during assessment reference periods. RehabCare instructed its Program

Directors to use Smart to identify Medicare Part A patients in planned assessment reference periods (those patients' names appeared in pink text in Smart) and then to schedule therapy for those patients before scheduling therapy for any other patients. *See* Exhibit 18 at KHC_RHB-0182504-06. As both RehabCare's Director of Compliance, Ms. Mercer, and Vice President of Clinical Operations, Ms. Mack, acknowledged in testimony, there was no clinical reason to plan therapy first for patients who happened to be in assessment periods. When asked whether there was any clinical justification for this practice, Ms. Mercer testified that "I can't think of any," while Ms. Mack testified that, "From a clinical perspective I can't off the top of my head give you a very specific reason." *See* Exhibit 8 at 217; Exhibit 11 at 255-56. As RehabCare well knew, the practical effect of planning therapy first for patients who were in assessment periods was that those patients received more therapy than either Medicare Part A patients who were not in planned assessment periods or patients who were covered by other insurance such as Medicaid or private insurance.

52. RehabCare also instructed its Program Directors to use the Smart system's "Auto Planner" function to update therapy schedules daily. This function would determine whether any Medicare Part A patient in an assessment reference period had not received all of the therapy minutes scheduled for that day and then add those minutes to the following day so as to ensure that the planned RUG level still would be achieved. As the RehabCare Program Director manual explained, "If <u>treatment minutes were missed for the day</u>, the Auto Planner will **add the missed minutes to the next day**. This <u>only</u> applies to Med A residents in an Assessment Reference Period (resident name is in Hot Pink)." *See* Exhibit 3 at KHC_RHB-0181691 (emphasis in original); *see also id.* at KHC_RHB-0181677 (RehabCare Program Director To Do List instructing Program Directors to "[c]heck for missed minutes carried over from the previous

day for Med A Residents in assessment periods (Hot Pink names) and adjust accordingly"). As with RehabCare's practice of prioritizing the scheduling of therapy for Medicare Part A patients in assessment reference periods, the practice of making up missed minutes only for those patients meant that they generally received more therapy than other patients and that the amount of therapy provided on days which included rollover minutes was not determined by clinical need.

53. Both RehabCare's Director of Compliance, Ms. Mercer, and its Vice President of Clinical Operations, Ms. Mack, acknowledged in testimony that there was no clinical justification for RehabCare's practice of making up missed minutes only for Medicare Part A patients who happened to be in assessment reference periods. When asked whether there was such a justification, Ms. Mercer testified that "I can't think of one off the top of my head," and Ms. Mack testified that there was "[n]othing that's immediately popping into my head." *See* Exhibit 8 at 119; Exhibit 11 at 229. A former RehabCare Area Director was even more blunt, agreeing in testimony that using the Auto Planner to make up missed minutes only for Medicare Part A patients in assessment reference periods was "wrong and improper."

54. Consistent with the focus on utilization, RehabCare senior managers also often orally instructed Program Directors to reduce the amount of scheduled therapy for Medicare Part A patients who were not in planned assessment reference periods. As one former RehabCare Program Director testified, "we were taught that outside of the assessment period, to taper their minutes a little bit . . . [because t]hey needed to utilize these periods in order to maintain benefits and pay staff." Another former RehabCare Program Director testified similarly: "Again, I look at the staffing. And if I have patients that are in assessment periods, we were taught to prioritize the patients in the assessment periods."

55. One RehabCare physical therapy assistant who worked at the Blaire House of

Milford (Massachusetts) SNF testified that, during a patient's assessment reference period "[t]heir minutes would be higher. And then, when the [assessment reference] period was gone, they dropped." She further explained how this played out with individual patients. For instance,

a 92-year-old man who suffered from congestive heart failure, reportedly received an average of 81 minutes of physical therapy per weekday during his 14-day assessment period. When his 14-day assessment period ended, however, the weekday average amount of physical therapy he received dropped to 49 minutes, a decrease of 40 percent. (Meanwhile, the percentage of his physical therapy delivered in a group setting increased to as high as 42 percent, well over the 25 percent limit for therapy that could have been reported on an MDS form during an assessment reference period.) The lower average daily total lasted until approached the 30-day assessment period, during which his average weekday therapy again increased until the assessment period ended. According to the sworn testimony of the RehabCare therapy assistant, there was nothing in the sworn testimony of the isotified either the increase in therapy provided to the sworn testimony of the assessment reference period or the drop immediately thereafter.

56. The RehabCare therapy assistant also testified that the ramped-up therapy provided to a during his 30-day assessment period was more than what was necessary to satisfy his therapy needs and, at times, was "beyond what the could tolerate." For example, on September 6, 2010, a date that fell within a solution of the supervising physical therapist reported that a solution of the supervising physical therapist reported that a solution of the supervising and he was showing "marked edema" – or visible swelling – in his lower extremities. The very next day, a purportedly received 98 minutes of physical therapy – almost twice as many minutes as he was provided during any day of his stay

that fell in a non-assessment period. The RehabCare therapy assistant acknowledged that, for

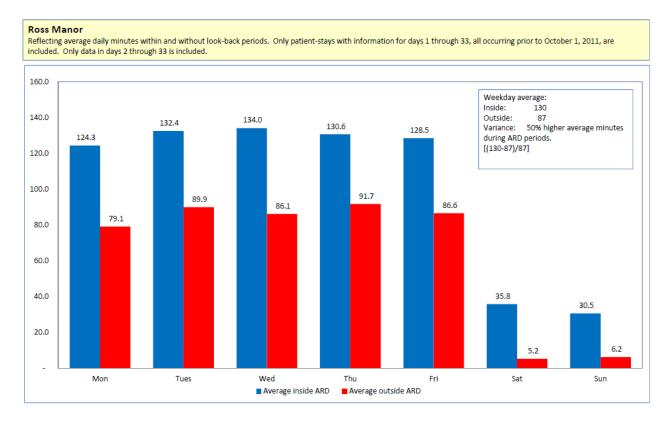
this amount of therapy was "excessive."

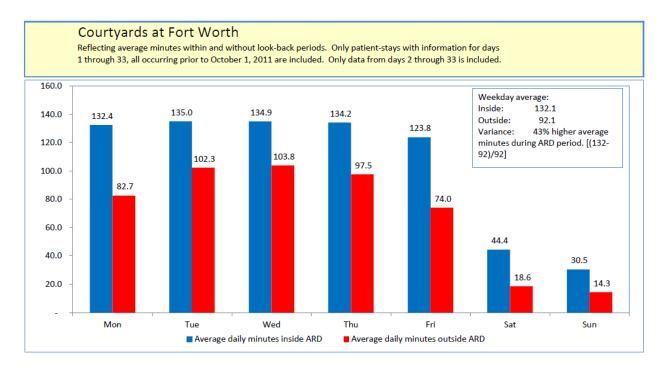
57. During his 14day assessment period, he received an average of 72 minutes of occupational therapy per weekday. Then, in the week between his 14-day assessment period and his 30-day assessment period – when the SNF did not have to report his therapy levels to Medicare – the average length of _______''s weekday occupational therapy sessions fell to 27 minutes, only to increase to an average length of 81 minutes per weekday as soon as _______entered the 30-day assessment period.

58. Because the amount of therapy provided to during his 14-day and 30-day assessment periods was not reasonable and necessary, the claims for the care provided during the reimbursement periods covered by those assessments were false. Data reflecting those claims is included in Exhibit 5.

59. As a consequence of RehabCare's focus on its utilization metric and its directives to Program Directors to prioritize therapy for Medicare Part A patients who were in assessment reference periods, the Program Directors in fact directed their therapists to provide more therapy to those patients without any clinical justification. RehabCare often maintained records of the minutes of therapy it planned for patients. Those records show that RehabCare commonly planned that Medicare Part A patients receive significantly more therapy when they happened to be in assessment reference periods. Likewise, RehabCare's data on minutes of therapy purportedly delivered shows that, at RehabCare-served SNFs, RehabCare therapists commonly delivered significantly more therapy to Medicare Part A patients on days when those patients happened to be in assessment reference periods. By way of illustration, below are bar charts

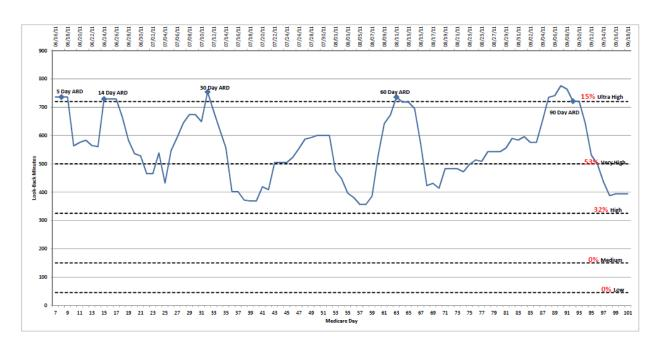
showing the average differentials between the amounts of therapy Medicare Part A patients received on days inside and outside assessment reference periods at two RehabCare-served facilities: Ross Manor in Bangor, Maine, and Courtyards in Fort Worth, Texas.





60. On an individual patient basis, prior to October 1, 2011, RehabCare's focus on its utilization metric and its directives to Program Directors to prioritize therapy for Medicare Part A patients who were in assessment reference periods meant that RehabCare commonly provided unnecessarily high amounts of therapy to Medicare Part A patients who were in assessment periods. Examples of this common "rollercoaster" pattern of therapy at RehabCare-served SNFs include the following:

Below is a graph showing the rolling seven-day total therapy amounts (calculated as if each day were an ARD, *i.e.*, adjusting group minutes accordingly) that patient ostensibly received from RehabCare during his 2011 stay at the Edgewood SNF in North Andover, Massachusetts.

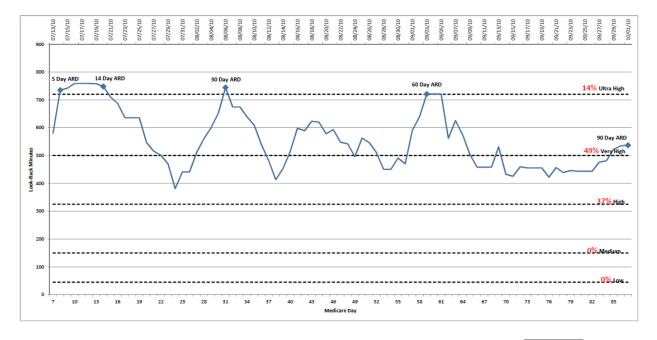


A table showing the daily minutes of therapy RehabCare reported providing to **a** is attached as Exhibit 23. As the graph indicates, RehabCare reported to Edgewood that it was providing therapy to **a** at an Ultra High level at each ARD of his 100-day stay. Through claims submitted by Edgewood, RehabCare caused Medicare to pay for **b** s care accordingly. But RehabCare actually was providing **b** with therapy at the Ultra High level during only 15% of the days in his stay. When **b** was not in an assessment reference period, RehabCare provided him with therapy at a much lower level of intensity.

s clinical condition did not reflect the peaks and valleys that the graph reflects. Indeed, then 79 years-old, was a recent amputee with a prosthetic leg, but his medical records show that, during his 90-day assessment reference period, he had a blister on his stump that limited his ability to tolerate therapy. Nonetheless, during that assessment period, RehabCare provided him with 721 minutes of ostensibly billable therapy (one minute over the Ultra High RUG threshold), compared to 576 minutes the week before and 394 minutes the following week, when was not in an assessment reference period and his minutes were not reported on an MDS form. There was no clinical justification for providing with more therapy inside assessment reference periods than outside those periods, and claims for his treatment at the Ultra High level were false. Data reflecting those claims is included in Exhibit 5.

b. Park Vista (Fullerton, CA)

Below is a graph showing the rolling seven-day total therapy amounts that patient ostensibly received from RehabCare during her 2010 stay at the Park Vista SNF in Fullerton, California.



A table showing the daily minutes of therapy RehabCare reported providing to **sector** is attached as Exhibit 24. As the graph indicates, RehabCare reported that it was providing therapy

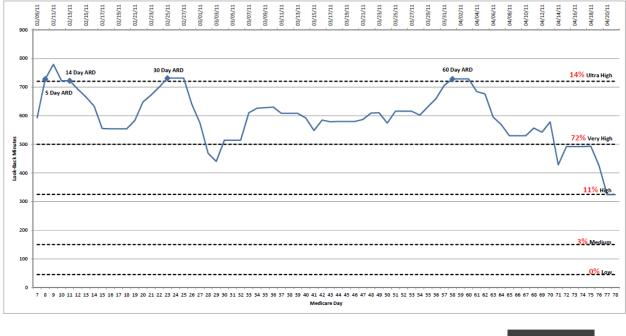
to **a**t an Ultra High level as of the 5-day, 14-day, 30-day, and 60-day ARDs. Through claims submitted by Park Vista, RehabCare caused Medicare to pay for **b**s care accordingly. But RehabCare actually was providing **b**with therapy at the Ultra High level during only 14% of the days in her stay. When **b**was not in an assessment reference period, RehabCare provided her with therapy at a much lower level of intensity. s clinical condition did not reflect the peaks and valleys that the graph reflects. There was no clinical justification for providing with more therapy inside assessment reference periods than outside those periods, and claims for her treatment at the Ultra High level were false. Data reflecting those claims is included in Exhibit 5.

c. Brighton Gardens (Bellaire, TX)

Below is a graph showing the rolling seven-day total therapy amounts that patient

then 92 years-old and recovering from hip surgery, ostensibly received from

RehabCare during her 2011 stay at the Brighton Gardens SNF in Bellaire, Texas.



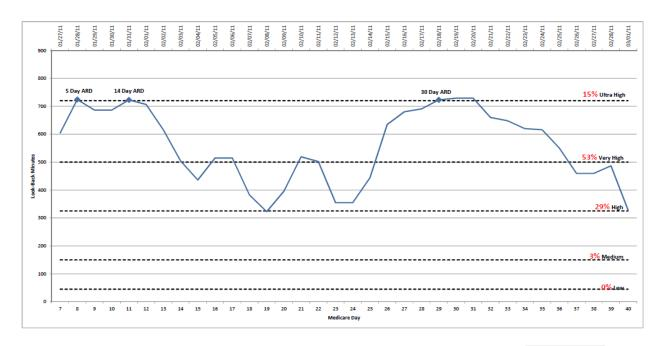
A table showing the daily minutes of therapy RehabCare reported providing to **attached** is attached as Exhibit 25. As the graph indicates, RehabCare reported that it was providing therapy

to at an Ultra High level at each ARD of her 78-day stay. Through claims submitted by the SNF, RehabCare caused Medicare to pay for care accordingly. But RehabCare actually was providing with therapy at the Ultra High level during only 14% of the days in her stay. When was not in an assessment reference period, RehabCare provided her with therapy at a much lower level of intensity. Some of these with high variations were attributable to RehabCare's decision to provide proportions of group therapy, sometimes as high as 71 percent of all therapy delivered in the prior seven days, only outside assessment reference periods and without any explanation of why group therapy as opposed to individual therapy was necessary. also received six days of physical therapy during her first assessment period even though her physician-approved treatment plan called for only five days per week of physical therapy. clinical condition did not reflect the peaks and valleys that the graph reflects, and there was no clinical justification for providing with more intensive therapy inside assessment reference periods than outside those periods. Indeed, the intensity of therapy was planned by a RehabCare Program Director, Amir Tariq, who was not even a licensed therapist or therapy assistant and thus was not qualified to assess her need for therapy. There was no clinical with more intensive therapy inside assessment reference justification for providing periods than outside those periods, and claims for her treatment at the Ultra High level were false. Data reflecting those claims is included in Exhibit 5.

d. Villa Valencia (Laguna Hills, CA)

Below is a graph showing the rolling seven-day total therapy amounts that patient

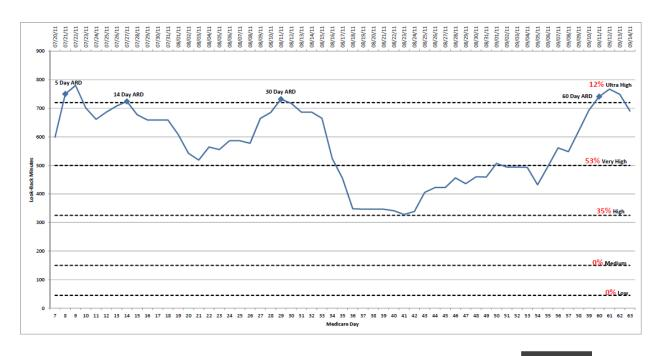
ostensibly received from RehabCare during his 2011 stay at the Villa Valencia SNF in Laguna Hills, California.



A table showing the daily minutes of therapy RehabCare reported providing to is attached as Exhibit 26. As the graph indicates, RehabCare reported that it was providing therapy at an Ultra High level on each ARD of his 40-day stay. Through claims submitted to by the SNF, RehabCare caused Medicare to pay for care accordingly. But RehabCare actually was providing with therapy at the Ultra High level during only 15% of the days in his stay. When was not in an assessment reference period, RehabCare provided him with therapy at a much lower level of intensity. s clinical condition did not reflect the peaks and valleys that the graph reflects. There was no clinical justification for providing with more therapy inside assessment reference periods than outside those periods, and claims for his treatment at the Ultra High level were false. Data reflecting those claims is included in Exhibit 5.

e. Ross Manor (Bangor, ME)

Below is a graph showing the rolling seven-day total therapy amounts that patient ostensibly received from RehabCare during her 2011 stay at the Ross Manor SNF in Bangor, Maine.



A table showing the daily minutes of therapy RehabCare reported providing to is attached as Exhibit 27. As the graph indicates, RehabCare reported that it was providing therapy at an Ultra High level at each ARD of her 63-day stay. Through claims submitted to by the SNF, RehabCare caused Medicare to pay for s care accordingly. But with therapy at the Ultra High level during only RehabCare actually was providing 12% of the days in her stay. When was not in an assessment reference period, RehabCare provided her with therapy at a much lower level of intensity. Some of these variations were attributable to RehabCare's decision to provide with high proportions of group therapy, sometimes as high as 51 percent of all therapy delivered in the prior seven days, only outside assessment reference periods. In addition, during assessment periods, RehabCare provided with more days of therapy than were ordered by her physician. For instance, during s 5-day assessment period, after her physician had given orders for her to receive physical and occupational therapy five days per week, RehabCare claimed to provide her with each of those therapy disciplines on each day of the week. Likewise, during

's 30-day assessment period, when the five day per week order remained in place, RehabCare provided six days each of physical and occupational therapy. Only with the additional days of therapy during those assessment periods was RehabCare able to achieve enough minutes to bill for source is care at the Ultra High level. Source is clinical condition did not reflect the peaks and valleys that the graph reflects. There was no clinical justification for providing with more intensive therapy inside assessment reference periods than outside those periods, and claims for her treatment at the Ultra High level were false. Data reflecting those claims is included in Exhibit 5.

f.

Kateri (New York, NY)

Below is a graph showing the rolling seven-day total therapy amounts that patient

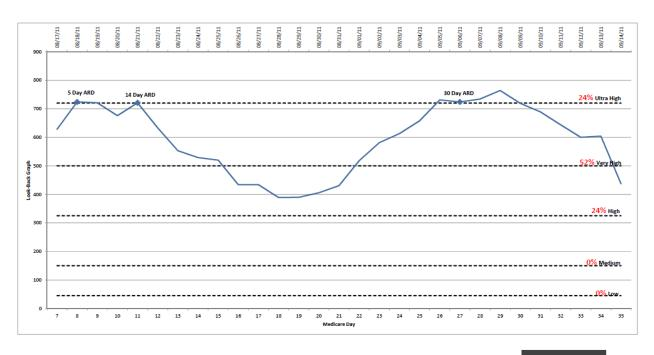
ostensibly received from RehabCare during her 2011 stay at the Kateri SNF in New York, New York.



A table showing the daily minutes of therapy RehabCare reported providing to ______ is attached as Exhibit 28. As the graph indicates, RehabCare reported that it was providing therapy

at an Ultra High level on each ARD of her 89-day stay. Through claims to submitted by the SNF, RehabCare caused Medicare to pay for s care accordingly. But RehabCare actually was providing with therapy at the Ultra High level during only 14% of the days in her stay. When was not in an assessment reference period, RehabCare provided her with therapy at a much lower level of intensity. RehabCare accomplished this ramping primarily by providing therapy to six days a week when she was within an assessment period, even though 's physician had ordered only five days a week of therapy. Outside assessment periods, RehabCare provided with only 4 or 5 days a week of therapy. s clinical condition did not reflect the peaks and valleys that the graph reflects. There was no clinical justification for with more intensive therapy inside assessment reference periods than providing outside those periods, and claims for her treatment at the Ultra High level were false. Data reflecting those claims is included in Exhibit 5. William Hill Manor (Easton, MD) g.

Below is a graph showing the rolling seven-day total therapy amounts that patient ostensibly received from RehabCare during her 2011 stay at the William Hill Manor SNF in Easton, Maryland.



A table showing the daily minutes of therapy RehabCare reported providing to is attached as Exhibit 29. As the graph indicates, RehabCare reported that it was providing therapy at an Ultra High level on each ARD of her 35-day stay. Through claims to submitted by William Hill Manor, RehabCare caused Medicare to pay for care accordingly. But RehabCare actually was providing with therapy at the Ultra High level during only 24% of the days in that stay. When was not in an assessment reference period, RehabCare provided her with therapy at a much lower level of intensity. Some of these variations were attributable to RehabCare's decision to provide with high proportions of group therapy, sometimes as high as 47 percent of all occupational therapy delivered in the prior seven days, only outside assessment reference periods and without any explanation of why group therapy as opposed to individual therapy was necessary. The peak in therapy during the 30-day assessment reference period also was attributable in part to RehabCare's decision to provide with six days of both occupational and physical therapy during that week, even though it provided her with fewer days of therapy per week

outside assessment reference periods and even though her physician-approved treatment plan called for only five days per week of therapy. Clinical condition did not reflect the peaks and valleys that the graph reflects. There was no clinical justification for providing

with more intensive therapy inside assessment reference periods than outside those periods, and claims for her treatment at the Ultra High level were false. Data reflecting those claims is included in Exhibit 5.

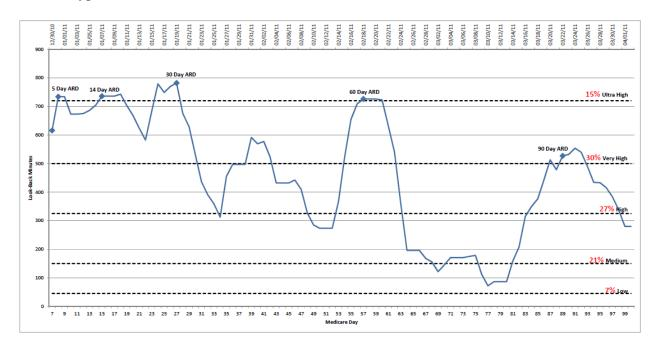
Park

h.

Park Manor (Cypress Station, TX)

Below is a graph showing the rolling seven-day total therapy amounts that patient

ostensibly received from RehabCare during her 2010-11 stay at the Park Manor SNF in Cypress Station, Texas.



A table showing the daily minutes of therapy RehabCare reported providing to is attached as Exhibit 21. As the graph indicates, RehabCare reported that it was providing therapy to at an Ultra High level as of the 5-day, 14-day, 30-day, and 60-day ARDs. Through claims submitted by Park Manor, RehabCare caused Medicare to pay for scare

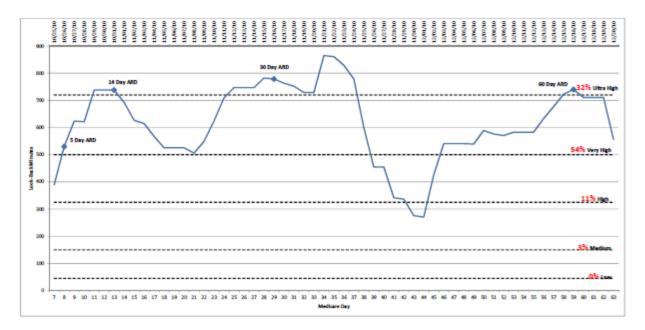
accordingly. But RehabCare actually was providing with therapy at a much lower level when she was not in those assessment reference periods. Some of the variations in the intensity of the therapy RehabCare reported providing to were attributable to RehabCare's decision to provide her with high proportions of group therapy, sometimes as high as 91 percent of all therapy delivered in the prior seven days, only outside assessment reference periods. Despite physician orders for therapy five times a week, RehabCare also provided

s clinical condition did with more days during some assessment periods. not reflect the peaks and valleys that the graph reflects. There was no clinical justification for providing with more intensive therapy inside assessment reference periods than outside those periods, and claims for her treatment at the Ultra High RUG level were false. Data reflecting those claims is included in Exhibit 5.

> i. Citizens Care (Frederick, MD)

Below is a graph showing the rolling seven-day total therapy amounts that patient

ostensibly received from RehabCare during her 2010 stay at the Citizens Care



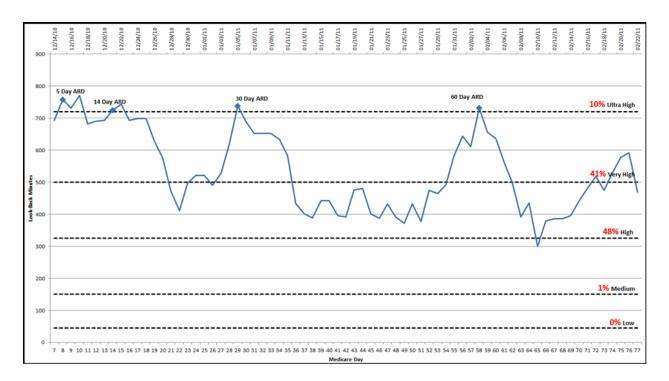
SNF in Frederick, Maryland.

A table showing the daily minutes of therapy RehabCare reported providing to is attached as Exhibit 74. As the graph indicates, RehabCare reported that it was providing therapy an 84-year-old woman admitted with a femur fracture and a urinary tract infection, to at an Ultra High level as of the 14-day, 30-day, and 60-day ARDs. Through the claims submitted by Citizens Care, RehabCare caused Medicare to pay for s care accordingly. But RehabCare actually was providing with therapy at the Ultra High level during only was not in an assessment reference period, 32% of the days in her stay. When RehabCare provided her with therapy at a much lower level of intensity. Some of these variations were attributable to RehabCare's decision to provide with high proportions of group therapy, sometimes as high as 81 percent of all therapy delivered in the prior seven days, only outside assessment reference periods. 's clinical condition did not reflect the peaks and valleys that the graph reflects. There was no clinical justification for providing with more intensive therapy inside assessment reference periods than outside those periods, and claims for her treatment at the Ultra High level were false. Data reflecting those claims is included in Exhibit 5.

j.

Blaire House of Milford (Milford, MA)

Below is a graph showing the rolling seven-day total therapy amounts that patient ostensibly received from RehabCare during his 2010-2011 stay at the Blaire House of Milford SNF in Milford, Massachusetts.



A detailed table showing the daily minutes of therapy purportedly received is attached as Exhibit 60. During the week prior to solve a 30-day assessment period, he received a weekday average of 38 minutes of occupational therapy. During the 30-day assessment period, that average nearly doubled, to 74 minutes. The following week, which was not in an assessment period, the average dropped back to 46 minutes. Solve a clinical condition did not reflect the peaks and valleys that the graph reflects. There was no clinical justification for providing with more intensive therapy inside assessment reference periods than outside those periods, and claims for his treatment at the Ultra High level were false. Data reflecting those claims is included in Exhibit 5.

61. RehabCare knew that its practice of ramping reflected the provision of unreasonable or unnecessary therapy and that it was thereby causing SNFs to submit false claims to Medicare. Prior to the merger with Kindred, RehabCare's Director of Compliance, Lorrie Mercer, prepared materials making clear that ramping was a "Fraudulent Practice[]." An excerpt from those materials is attached as Exhibit 30. In those materials, Ms. Mercer warned as follows:

Medicare expects that:

- Residents should receive services based on medical necessity. Manipulating therapy minutes based on financial gain rather than the resident's needs is considered fraud.
- Patient care practices during non-assessment periods should be consistent with patient care practices during assessment periods.

She further explained that:

Ramping is the practice of significantly:

- Increasing minutes during an assessment period to achieve a higher RUG category and greater reimbursement OR
- 2. Decreasing minutes during a non-assessment period once a RUG category has been achieved and reimbursement determined

She also specifically addressed the practice of providing more group therapy during non-

assessment periods:

Medicare Part A Residents: Providing Group Minute Greater Than 25% of the Resident's Total Therapy Time Per <u>Discipline</u> during Non-Assessment Periods

Delivery of group therapy minutes should be no greater than 25% of the resident's total therapy time per discipline for <u>any</u> 7-day look back period.

As the foregoing ramping examples show, RehabCare repeatedly engaged in conduct directly contrary to Ms. Mercer's warnings. Moreover, Ms. Mercer testified, when she proposed giving training based on her warnings after the merger, her proposal "got canned." *See* Exhibit 8 at 163-64.

62. Some RehabCare managers echoed Ms. Mercer's warnings, but there was no follow up. For example, in 2011, a RehabCare Area Director became concerned about ramping at several facilities she managed and reported her concerns to the RehabCare Regional Vice President, Rona Wiedmayer, but Ms. Wiedmayer took no steps to address the concerns. In February 2011, another RehabCare Area Director, Joti Sandhu, sent an e-mail to her Program Directors, including Amir Tariq at Brighton Gardens, warning them that "[v]ariation of Part A mins in the assessment and non-assessment is not acceptable." A copy of Ms. Sandhu's e-mail is attached as Exhibit 32. As the foregoing March 2011 example of ramping at Brighton Gardens shows, however, the practice of ramping continued unabated after Ms. Sandhu's e-mail. *See* Paragraph 58(c), *supra*.

63. Some of RehabCare's clients also expressed concerns about ramping at their facilities, but, again, RehabCare took no action. For example, in May 2011, the operator of Brighton Gardens provided RehabCare with a report from an audit of Brighton Gardens, and a RehabCare Clinical Operations Consultant then sent an e-mail to her colleagues noting that the audit had raised concerns about "increased group% outside assessment window." A copy of this e-mail is attached as Exhibit 33. But RehabCare did not then take any steps to correct the improper billing that had resulted from its ramping practices. Similarly, in an e-mail to RehabCare Area Director Carla DiGregorio-Wolfe on August 26, 2011, a Wingate clinical coordinator observed that, at one Wingate facility, several patients' minutes records showed evidence of inappropriate ramping. In response, Ms. DiGregorio-Wolfe acknowledged that one patient "was ramped way too quickly," another "was ramped quick," and two others had "too many group minutes." A copy of this e-mail exchange is in Exhibit 34. Again, however,

RehabCare did not take any steps to correct the improper billing that had resulted from its ramping practices.

64. RehabCare also knew that it was wrong to add a day of therapy during an assessment reference period in order to hit a RUG, as it did with patients at Villa Valencia, at Ross Manor, at Ross Manor, at Kateri, at William Hill Manor, and at Park Manor. RehabCare's own training materials addressed an almost identical hypothetical situation. In the hypothetical, RehabCare discussed a patient whose "physician ordered physical and occupational therapy five times a week," but to whom RehabCare provided six days of therapy during an assessment reference period in order to hit a targeted RUG. The RehabCare materials asked, "What is wrong in this situation?" and then answered that:

Since the therapy orders specified five times a week, by providing therapy on [an additional day], the therapist did not follow the physician orders or the plan of care. Adding additional therapy days to obtain additional therapy minutes could be perceived as fraud to obtain more revenue.

A copy of these training materials is in Exhibit 35. Despite the company's recognition of the inappropriateness of billing for such therapy, RehabCare Program Directors frequently scheduled patients for more days of therapy than ordered, and reported billable minutes of therapy to SNFs that included minutes provided on days in excess of the orders. Although RehabCare's sophisticated software identified patients inside assessment periods and rolled over missed minutes of planned therapy, RehabCare had no safeguards in place to prevent therapists from providing therapy in excess of therapy orders, and made no efforts to identify instances when this occurred.

65. Even after October 1, 2011, when regulatory changes made it far more challenging to engage in ramping without affecting Medicare reimbursement, RehabCare's focus

on utilization and Ultra High RUG percentage encouraged Program Directors to schedule therapy without any clinical justification. With RUG levels effectively being reported on a weekly basis after October 1, 2011, RehabCare Program Directors commonly scheduled patients to receive extraordinary amounts of therapy on the last day or two of a weekly RUG measurement period in order to achieve or maintain an Ultra High RUG. The motivation for scheduling and providing this extra therapy was solely financial, since the patients typically had been receiving less daily therapy on preceding days and there was no sudden change in their clinical needs that justified that additional therapy.

66. Examples of patients who experienced sudden, financially-driven increases in the amounts of therapy they received on the last day of an assessment or COT period include the following:

a.

Wingate at Haverhill (Massachusetts)

was a patient at the Wingate SNF in Haverhill, Massachusetts, in February 2013. The RebabCare Program Director at the facility planned for to receive 50 minutes of speech therapy on February 13, 2013, the last day of a COT period for Had RehabCare provided those 50 minutes of speech therapy, the total amount of therapy provided to would have been 15 minutes short of the minutes necessary for Wingate to avoid having to report a COT. On the morning of February 13, 2013, after conferring with a Wingate nurse responsible for submitting MDS forms, a RehabCare technician (who was not licensed to provide or evaluate the need for therapy) changed the scheduled speech therapy for from 50 minutes to 65 minutes and added a notation "Must get minutes." An excerpt from that altered schedule is reprinted below:

	Facility:	Daily Ther Wingate at Haver	apy Schedule: Mea hill-2784	ara, Joan O Me	ara Disc: ST Date: 02/13/201	3
Start Time	End Time	Scheduled Minutes Rm	Patient Name	Payor	CPT Codes	Minutes/Units
6d M	•		3× Mest	Jet Miller	92508 - Group speech 92526 - Treat oral fun	
		utes: 50/0/0 2/13/2013 RUG Leve	I: M Total Adjusted Minu	- v -		

The speech therapist complied with this directive and provided with the additional 15 minutes of therapy on February 13, 2013, thereby enabling Wingate to avoid reporting a COT that would have reduced its Medicare reimbursement and, in turn, RehabCare's payment. There was no clinical justification for the addition of 15 minutes to **s** scheduled speech therapy that day, the amount of therapy reported during that COT period was not reasonable and necessary, and the resulting RUG claim for the billing period covered by that COT period was false. Data reflecting that claim is included in Exhibit 5.

b. Regents Park (Boca Raton, FL)

Below is a table showing the daily minutes of therapy RehabCare reported providing to

patient during his stay at the Regents Park of Boca Raton SNF in 2011.

MCR Day	Date	Day	ARDs	RUG	от	OT Plan	OT Grp	OT Grp %	РТ	PT Plan	PT Grp	PT Grp %	TOTAL	TOTAL PLAN	LOOK-BACK MINUTES
1	8/4/2011	Thu			0	0	0	0%	0	0	0	0%	0	0	0
2	8/5/2011	Fri	5Day		68	68	0	0%	68	68	0	0%	136	136	136
3	8/6/2011	Sat	5Day		0	0	0	0%	0	0	0	0%	0	0	136
4	8/7/2011	Sun	5Day		0	0	0	0%	0	0	0	0%	0	0	136
5	8/8/2011	Mon	5Day		66	66	0	0%	0	0	0	0%	66	66	202
6	8/9/2011	Tue	5Day		68	68	0	0%	68	68	0	0%	136	136	338
7	8/10/2011	Wed	5Day		68	68	0	0%	68	68	0	0%	136	136	474
8	8/11/2011	Thu	5Day	U	90	90	90	25%	156	156	90	25%	246	246	720
9	8/12/2011	Fri	14Day		68	68	0	25%	68	68	0	25%	130	136	720
10	8/13/2011	Sat	14Day		0	0	0	25%	0	0	0	25%	0	0	720
11	8/14/2011	Sun	14Day	U	0	0	0	25%	0	0	0	25%	0	0	720
12	8/15/2011	Mon			0	0	0	31%	60	40	0	21%	60	40	692
13	8/16/2011	Tue			47	47	0	33%	47	47	0	23%	94	94	643
14	8/17/2011	Wed			47	47	47	54%	47	47	0	24%	94	94	531
15	8/18/2011	Thu			62	62	62	49%	62	62	62	22%	124	124	437
16	8/19/2011	Fri			47	47	0	54%	47	47	0	24%	94	94	388
17	8/20/2011	Sat			0	0	0	54%	0	0	0	24%	0	0	388
18	8/21/2011	Sun			0	0	0	54%	0	0	0	24%	0	0	388
19	8/22/2011	Mon			49	47	0	43%	47	47	0	25%	96	94	441
20	8/23/2011	Tue			47	47	0	43%	40	47	0	26%	87	94	432
21	8/24/2011	Wed			47	47	0	25%	47	47	0	26%	94	94	493
22	8/25/2011	Thu			62	62	62	25%	62	62	62	26%	124	124	493
23	8/26/2011	Fri			40	47	0	25%	30	30	0	27%	70	77	463
24	8/27/2011	Sat			0	0	0	25%	0	0	0	27%	0	0	463
25	8/28/2011	Sun	30Day		0	0	0	25%	0	0	0	27%	0	0	463
26	8/29/2011	Mon	30Day		50	50	0	25%	47	47	0	27%	97	97	464
27	8/30/2011	Tue	30Day		48	48	0	25%	49	49	0	26%	97	97	477
28	8/31/2011	Wed	30Day		46	46	0	25%	48	48	0	26%	94	94	477
29	9/1/2011	Thu	30Day		52	52	52	22%	62	62	62	26%	114	114	468
30	9/2/2011	Fri	30Day		54	54	10	25%	44	44	0	25%	98	98	500
31	9/3/2011	Sat	30Day	V	0	0	0	25%	0	0	0	25%	0	0	500
32	9/4/2011	Sun			0	0	0	25%	0	0	0	25%	0	0	500
33	9/5/2011	Mon			0	0	0	31%	0	0	0	31%	0	0	372

As the table indicates, during the first four weekdays received therapy at Regents Park, RehabCare reported providing him with an average of 119 minutes of therapy per day. Then, on the next weekday, which was the last day of the 5-day assessment reference period, RehabCare planned for, and ostensibly provided, 246 minutes of therapy, more than double the prior weekday average. The 246 minutes enabled RehabCare to report having provided

with exactly 720 minutes of therapy as of the 5-day ARD, the minimum amount necessary to achieve an Ultra High RUG. Notably, on the following five weekdays, RehabCare ostensibly provided ______ with an average of just 102 minutes of therapy per day. There was no clinical justification for the sharp increase in the amount of therapy for ______ on the 5-day ARD, the amount of therapy billed based on the 5-day assessment was not reasonable and necessary, and the resulting Ultra High RUG claim for the billing period covered by that assessment was false. Data reflecting that claim is included in Exhibit 5. Wingate at Reading (MA)

Below is a table showing the daily minutes of therapy RehabCare reported providing to

patient

c.

during her stay at the Wingate SNF in Reading, Massachusetts, in

2013.

MCR Day	Date	Day	ARDs	RUG	от	OT Plan	PT	PT Plan	TOTAL	TOTAL PLAN	LOOK-BACK MINUTES
1	4/11/2013	Thu			0	0	55	0	55	0	55
2	4/12/2013	Fri	5Day		44	44	15	15	59	59	114
3	4/13/2013	Sat	5Day		49	49	0	0	49	49	163
4	4/14/2013	Sun	5Day		0	0	30	30	30	30	193
5	4/15/2013	Mon	5Day		55	45	0	0	55	45	248
6	4/16/2013	Tue	5Day		41	40	50	50	91	90	339
7	4/17/2013	Wed	5Day		55	55	25	25	80	80	419
8	4/18/2013	Thu	5Day	V	100	100	50	50	150	150	514
9	4/19/2013	Fri	14Day		60	60	75	75	135	135	590
10	4/20/2013	Sat	14Day		0	0	45	45	45	45	586
11	4/21/2013	Sun	14Day		63	60	0	0	63	60	619
12	4/22/2013	Mon	14Day		66	65	0	0	66	65	630
13	4/23/2013	Tue	14Day		71	70	70	70	141	140	680
14	4/24/2013	Wed	14Day		32	32	65	65	97	97	697
15	4/25/2013	Thu	14Day	U	90	90	85	85	175	175	722
16	4/26/2013	Fri			65	65	0	0	65	65	652
17	4/27/2013	Sat			0	0	15	65	15	65	622
18	4/28/2013	Sun			45	45	65	65	110	110	669
19	4/29/2013	Mon			79	79	42	42	121	121	724
20	4/30/2013	Tue			77	75	50	50	127	125	710
21	5/1/2013	Wed	30Day		40	65	45	65	85	130	698
22	5/2/2013	Thu	30Day		100	100	100	100	200	200	723
23	5/3/2013	Fri	30Day		65	65	0	0	65	65	125
24	5/4/2013	Sat	30Day		0	0	65	65	65	65	773
25	5/5/2013	Sun	30Day		45	45	65	65	110	110	773
26	5/6/2013	Mon	30Day		65	65	45	45	110	110	762
27	5/7/2013	Tue	30Day	V	0	0	0	0	0	0	635

As the table indicates, RehabCare reported having provided with treatment at the Ultra High level as of her 14-day ARD (day 15 of her stay) and would have had to report a COT if it had provided her with therapy at a lower level of intensity during the following week (ending on day 22 of her stay). On days 18-21 of her stay, RehabCare reported providing

with an average of 111 minutes of therapy per day. Then, on day 22, the last day of the COT period, RehabCare ostensibly provided her with 200 minutes of therapy, an 80 percent increase over the average of the preceding four days. The 200 minutes enabled RehabCare to report having provided with 723 minutes of therapy as of the last day of the COT period. As a result, Wingate avoided reporting a COT that would have reduced its Medicare reimbursement and, in turn, RehabCare's payment. There was no clinical justification for the sharp increase in the amount of therapy for formed on the last day of the COT period, the amount of therapy billed during that period was not reasonable and necessary, and the resulting Ultra High RUG claim for that period was false. Data reflecting that claim is included in Exhibit 5.

d. Citizens Care (Frederick, MD)

Below is a table showing the minutes of therapy RehabCare reported providing to patient during her stay at the Citizens Care SNF in late 2010 and early 2011:

MCR Day	Date	Day	ARDs	RUG	ОТ	OT Grp	OT Grp %	PT	PT Grp	PT Grp %	ST	ST Grp	ST Grp %	TOTAL	TOTAL PLAN	LOOK-BACK MINUTES
1	11/5/2010	Fri			0	0	0%	0	0	0%	0	0	0%	0	0	0
2	11/6/2010	Sat	5Day		0	0	0%	0	0	0%	0	0	0%	0	0	0
3	11/7/2010	Sun	5Day		0	0	0%	0	0	0%	0	0	0%	0	0	0
4	11/8/2010	Mon	5Day		49	0	0%	30	0	0%	52	35	67%	131	0	101.6666667
5	11/9/2010	Tue	5Day		62	62	56%	39	39	57%	35	0	40%	136	0	174.6666667
6	11/10/2010	Wed	5Day		25	0	46%	15	0	46%	35	0	29%	75	0	274.6666667
7	11/11/2010	Thu	5Day		55	0	32%	80	60	60%	35	0	22%	170	0	415.6666667
8	11/12/2010	Fri	5Day	V	58	0	25%	55	0	45%	35	0	18%	148	0	601
9	11/13/2010	Sat	14Day		0	0	25%	0	0	45%	0	0	18%	0	0	601
10	11/14/2010	Sun	14Day		0	0	25%	0	0	45%	0	0	18%	0	0	601
11	11/15/2010	Mon	14Day		45	0	25%	55	0	41%	35	18	10%	135	0	612.3333333
12	11/16/2010	Tue	14Day		58	58	24%	60	30	34%	35	0	10%	153	0	649.3333333
13	11/17/2010	Wed	14Day	U	45	0	22%	65	0	29%	35	0	10%	145	0	736
14	11/18/2010	Thu			45	0	23%	61	0	10%	36	0	10%	142	0	723
15	11/19/2010	Fri			45	0	24%	65	0	10%	36	0	10%	146	0	721
16	11/20/2010	Sat			0	0	24%	0	0	10%	0	0	10%	0	0	721
17	11/21/2010	Sun			46	0	20%	65	65	26%	36	0	8%	147	0	865
18	11/22/2010	Mon			47	32	31%	4	0	30%	60	0	0%	111	0	799.3333333
19	11/23/2010	Tue			0	0	14%	65	0	20%	55	35	14%	120	0	811
20	11/24/2010	Wed			15	15	24%	65	0	20%	21	0	14%	101	0	767
21	11/25/2010	Thu			0	0	31%	0	0	25%	0	0	17%	0	0	613.3333333
22	11/26/2010	Fri			0	0	44%	0	0	33%	15	0	19%	15	0	447
23	11/27/2010	Sat	30Day		0	0	44%	0	0	33%	0	0	19%	0	0	447
24	11/28/2010	Sun	30Day		0	0	76%	0	0	0%	0	0	23%	0	0	305
25	11/29/2010	Mon	30Day		21	0	42%	80	0	0%	47	35	51%	148	0	328.6666667
26	11/30/2010	Tue	30Day		21	0	26%	47	0	0%	41	0	28%	109	0	366.6666667
27	12/1/2010	Wed	30Day		25	25	37%	75	0	0%	18	0	29%	118	0	372.6666667
28	12/2/2010	Thu	30Day		55	28	43%	75	0	0%	23	0	24%	153	0	513
29	12/3/2010	Fri	30Day	U	75	0	27%	78	0	0%	60	0	19%	213	0	736
30	12/4/2010	Sat			0	0	27%	0	0	0%	0	0	19%	0	0	736
31	12/5/2010	Sun			0	0	27%	0	0	0%	0	0	19%	0	0	736
32	12/6/2010	Mon			44	0	24%	44	42	13%	35	0	0%	123	0	716
33	12/7/2010	Tue			48	0	21%	53	0	13%	42	0	0%	143	0	750
34	12/8/2010	Wed			47	47	28%	50	0	14%	0	0	0%	97	0	718.6666667
35	12/9/2010	Thu			56	0	17%	47	0	15%	0	0	0%	103	0	679
36	12/10/2010	Fri			55	0	19%	38	20	27%	0	0	0%	93	0	553.6666667
37	12/11/2010	Sat			0	0	19%	0	0	27%	0	0	0%	0	0	553.6666667
38	12/12/2010	Sun			0	0	19%	0	0	27%	0	0	0%	0	0	553.6666667
39	12/13/2010	Mon			55	0	18%	55	0	8%	0	0	0%	110	0	546
40	12/14/2010	Tue			60	60	39%	59	0	8%	0	0	0%	119	0	470.3333333
41	12/15/2010	Wed			31	0	23%	40	0	8%	0	0	0%	71	0	496
42	12/16/2010	Thu			55	0	23%	53	0	8%	0	0	0%	108	0	501
43	12/17/2010	Fri			55	0	23%	55	0	0%	0	0	0%	110	0	518
44	12/18/2010	Sat			0	0	23%	0	0	0%	0	0	0%	0	0	518
45	12/19/2010	Sun			0	0	23%	0	0	0%	0	0	0%	0	0	518
46	12/20/2010	Mon			47	0	24%	65	0	0%	0	0	0%	112	0	520
47	12/21/2010	Tue			49	0	0%	82	15	5%	0	0	0%	131	0	532
48	12/22/2010	Wed			45	32	13%	76	14	9%	0	0	0%	121	0	582
49	12/23/2010	Thu			46	0	13%	63	35	19%	0	0	0%	109	0	583
50	12/24/2010	Fri			16	16	24%	22	22	28%	0	0	0%	38	0	499
51	12/25/2010	Sat			0	0	24%	0	0	28%	0	0	0%	0	0	499
52	12/26/2010	Sun	600 L		0	0	24%	0	0	28%	0	0	0%	0	0	499
53	12/27/2010	Mon	60Day		45	40	44%	65	0	28%	0	0	0%	110	0	446.6666667
54	12/28/2010	Tue	60Day		55	0	43%	68	10	28%	0	0	0%	123	0	442.6666667
55	12/29/2010	Wed	60Day		72	0	24%	62	37	37%	0	0	0%	134	0	468.6666667
56	12/30/2010	Thu	60Day		69	0	22%	57	21	33%	0	0	0%	126	0	502.3333333
57	12/31/2010	Fri	60Day		40	0	14%	32	0	24%	0	0	0%	72	0	565
58	1/1/2011	Sat	60Day		0	0	14%	0	0	24%	0	0	0%	0	0	565
59	1/2/2011	Sun	60Day	V	0	0	14%	0	0	24%	0	0	0%	0	0	565
60	1/3/2011	Mon			57	0	0%	52	0	25%	0	0	0%	109	0	563.6666667

As the table indicates, during the first four weekdays of s 30-day assessment reference period, RehabCare reported providing her with an average of 132 minutes of therapy per day. Then, on the next weekday, which was the last day of the 30-day assessment reference period, RehabCare ostensibly provided her with 213 minutes of therapy, a 62 percent increase over the average on the preceding four weekdays. The 213 minutes enabled RehabCare to report having provided with 736 minutes of therapy as of the 30-day ARD, just over the minimum amount necessary to achieve an Ultra High RUG. Notably, on the following five weekdays, RehabCare ostensibly provided with an average of just 112 minutes of therapy per day. There was no clinical justification for the sharp increase in the amount of therapy for on the 30-day ARD, the amount of therapy billed based on the 30-day assessment was not reasonable and necessary, and the resulting Ultra High RUG claims for the billing periods covered by that assessment were false. Data reflecting those claims is included in Exhibit 5.

67. RehabCare knew that its practice of suddenly increasing the amount of therapy in order to hit a targeted RUG was wrong. A RehabCare presentation from March 2012 made clear that "[a]djusting delivery of service to achieve a RUG category for an assessment is not appropriate." A copy of this presentation is attached as Exhibit 36. Similarly, Ms. Mack, RehabCare's Senior Director of Clinical Operations, testified that, "if the only sole reason you are changing [the amount of therapy delivered] is to achieve payment, I agree that is not something we would want to happen." Furthermore, RehabCare's own affiliate, Polaris Group, conducted audits at RehabCare-served facilities and warned RehabCare that it was engaging in the practice of manipulating the provision of therapy solely to achieve desired RUG levels. For instance, on December 7, 2011, Polaris Group conducted an audit at Blaire House of Milford and reviewed the records for five Medicare Part A patients. In a section of the ensuing audit report entitled "Priorities for Action Planning," the auditor noted that "[o]ne patient appeared to have OT minutes ramped up the last day of the look-back period. Treatment time was 15 minutes higher than any other OT treatment performed (total of 107 minutes).... The Ultra High RUG was achieved [*i.e.*, the 720 minute threshold was reached] with 5 minutes over. . . . Treatment

immediately following this day dropped to only 20 minutes." A copy of this audit report is attached as Exhibit 37. Polaris Group also noted the same pattern in another chart, which showed that a "patient had a treatment of 95 minutes the last day of the look-back period, 22 minutes higher than any other treatment. [The] Ultra High RUG was achieved with 8 minutes over." *Id.* (Tables showing the daily minutes of therapy RehabCare ostensibly provided to these two patients are attached in Exhibits 38 and 39, and data reflecting the claims for each of the aforementioned patients is included in Exhibit 5.) Because two of the five charts reviewed showed this ramping pattern, the Polaris Group audit report offered the following recommendation: "Delivering longer treatment minutes at the end of a look-back period should be avoided if subsequent duration is not supported at the higher level." Exhibit 37 at ESS062370. Polaris Group sent this report to, among others, RehabCare's Senior Vice President, Jim Douthitt, and its Regional Vice President Rona Wiedmayer.

68. As described above, however, notwithstanding its professed policy and the warning it received from Polaris Group, RehabCare continued its practice of suddenly increasing the amount of therapy in order to hit a targeted RUG. For instance, just two months after the Polaris report on ramping at Blaire House of Milford, RehabCare planned that a patient at that SNF, would have his 14-day ARD on February 14, 2012, but, after five days of that assessment reference period, he had received a total of only 333 minutes of therapy (an average of 67 minutes per day). So, on the last two days of his 14-day assessment reference period, RehabCare tripled the amount of therapy it claimed to provide to provide to the approximation of therapy on February 13, 2012, and 198 minutes of therapy on February 14, 2012. This sudden spike in the amount of therapy purportedly delivered to caused the SNF to report his 14-day RUG at the Ultra High level. A detailed table

showing the daily minutes of therapy purportedly received is below:

MCR Day	Date Range	Day	ARDs	RUG	ОТ	OT Plan	PT	PT Plan	TOTAL	TOTAL PLAN	LOOK-BACK MINUTES
1	2/1/2012	Wed			0	0	0	0	0	0	0
2	2/2/2012	Thu	5Day		45	45	76	45	121	90	121
3	2/3/2012	Fri	5Day		76	75	75	75	151	150	272
4	2/4/2012	Sat	5Day		65	65	65	65	130	130	402
5	2/5/2012	Sun	5Day		35	35	0	0	35	35	437
6	2/6/2012	Mon	5Day		66	65	81	65	147	130	584
7	2/7/2012	Tue	5Day		55	55	36	35	91	90	675
8	2/8/2012	Wed	5Day	U	22	22	30	30	52	52	727
9	2/9/2012	Thu	14Day		76	76	0	0	76	76	682
10	2/10/2012	Fri	14Day		27	27	37	37	64	64	595
11	2/11/2012	Sat	14Day		49	49	56	56	105	105	570
12	2/12/2012	Sun	14Day		36	36	0	0	36	36	571
13	2/13/2012	Mon	14Day		120	120	76	76	196	196	620
14	2/14/2012	Tue	14Day	U	122	120	76	76	198	196	727
15	2/15/2012	Wed	OMRA		56	56	37	36	93	92	768
16	2/16/2012	Thu	OMRA		56	56	0	0	56	56	748
17	2/17/2012	Fri	OMRA		17	15	57	57	74	72	758
18	2/18/2012	Sat	OMRA		0	0	30	30	30	30	683
19	2/19/2012	Sun	OMRA		56	56	0	0	56	56	703
20	2/20/2012	Mon	OMRA		66	66	75	66	141	132	648
21	2/21/2012	Tue	OMRA	V	56	56	0	0	56	56	506
22	2/22/2012	Wed	30Day		46	45	45	45	91	90	504
23	2/23/2012	Thu	30Day		91	90	0	0	91	90	539
24	2/24/2012	Fri	30Day		0	0	0	0	0	0	465
25	2/25/2012	Sat	30Day		52	45	45	45	97	90	532
26	2/26/2012	Sun	30Day		45	45	0	0	45	45	521
27	2/27/2012	Mon	30Day		<mark>68</mark>	68	54	52	122	120	502
28	2/28/2012	Tue	30Day	V	54	32	40	32	94	64	540
29	2/29/2012	Wed	OMRA		42	42	60	42	102	84	551
30	3/1/2012	Thu	OMRA		0	0	15	45	15	45	475
31	3/2/2012	Fri	OMRA		0	0	52	60	52	60	527
32	3/3/2012	Sat	OMRA		0	0	0	0	0	0	430
33	3/4/2012	Sun	OMRA		0	0	0	0	0	0	385
34	3/5/2012	Mon	OMRA		0	0	31	28	31	28	294
35	3/6/2012	Tue	OMRA	М	0	0	20	20	20	20	220
36	3/7/2012	Wed			0	0	0	0	0	0	118

Data reflecting the claim is included in Exhibit 5.

69. The subsequent pattern of the delivery of therapy for Blaire House of Milford

patient was similar. RehabCare planned that would have his 14-day ARD on May 31, 2012, but, after six days of that assessment reference period, he had received a total of only 513 minutes of therapy (an average of 86 minutes per day). So, on the last day of his 14-day assessment reference period, RehabCare more than doubled the daily amount of therapy for purportedly delivering 207 minutes of therapy that day. As with this sudden spike in the amount of therapy purportedly delivered to

the SNF to report his 14-day RUG at the Ultra High level. A detailed table showing the daily

caused

minutes of therapy

urportedly received is below:

MCR Day	Date Range	Day	ARDs	RUG	от	OT Plan	PT	PT Plan	TOTAL	TOTAL PLAN	LOOK-BACK MINUTES
1	5/17/2012	Thu			0	0	0	0	0	0	0
2	5/18/2012	Fri	5Day		75	75	68	90	143	165	143
3	5/19/2012	Sat	5Day		32	32	0	0	32	32	175
4	5/20/2012	Sun	5Day		0	0	0	0	0	0	175
5	5/21/2012	Mon	5Day		70	68	70	68	140	136	315
6	5/22/2012	Tue	5Day		73	73	66	66	139	139	454
7	5/23/2012	Wed	5Day		70	78	74	68	144	146	598
8	5/24/2012	Thu	5Day	U	70	98	58	30	128	128	726
9	5/25/2012	Fri	14Day		77	73	68	68	145	141	728
10	5/26/2012	Sat	14Day		62	62	42	42	104	104	800
11	5/27/2012	Sun	14Day		42	42	0	0	42	42	842
12	5/28/2012	Mon	14Day		0	0	0	0	0	0	702
13	5/29/2012	Tue	14Day		62	82	62	62	124	144	687
14	5/30/2012	Wed	14Day		83	112	15	15		107	641
15	5/31/2012	Thu	14Day	U	133	134	74	74	207	208	720
16	6/1/2012	Fri			84	82	85	82	3	104	744
17	6/2/2012	Sat			42	42	56	42	98	84	738
18	6/3/2012	Sun			32	32	0	0	32	32	728
19	6/4/2012	Mon			72	72	30	30	102	102	830
20	6/5/2012	Tue			79	78	0	0	79	78	785
21	6/6/2012	Wed			78	78	72	72	150	150	837
22	6/7/2012	Thu			52	52	42	41	94	93	724
23	6/8/2012	Fri			54	43	0	0	54	43	609
24	6/9/2012	Sat			48	48	48	48	96	96	607
25	6/10/2012	Sun			72	72	0	0	72	72	647
26	6/11/2012	Mon			65	65	62	62	127	127	672
27	6/12/2012	Tue			43	86	21	34	64	120	657

Data reflecting the claims is included in Exhibit 5.

70. There were also instances where RehabCare realized that it simply would not be able to achieve a planned RUG for a patient during a weekly measurement period after October 1, 2011. In those instances, because of RehabCare's directive to provide no more than the minimum number of minutes of therapy necessary to achieve a RUG, the patients often experienced sudden swings in the amount of therapy they received. Harmony Healthcare International ("Harmony"), an outside consultant for Wingate Healthcare, observed this effect at a RehabCare-served Wingate facility:

For me the bigger issue is the minute management as it relates to clinically appropriate care, as soon as they realize they will not hit a RUG the[y] drastically reduce the minutes so as not to over deliver on the lower RUG. Th[e]n they ramp up to hit the RUG on the next assessment with no[] real documentation or reason for the swing in minutes.

A copy of the Harmony consultant's e-mail is attached as Exhibit 40. As the Harmony

consultant observed, there was no clinical justification for these swings in the amount of therapy

RehabCare delivered; rather, RehabCare changed the amounts of therapy solely to meet its

utilization targets. An example of a patient who experienced such a swing is

, a patient at the Wingate at Beacon SNF in March and April 2012. Below is a table

showing the daily minutes of therapy that received during that stay.

MCR Day	Date Range	Day	ARDs	RUG	OT	OT Plan	PT	PT Plan	TOTAL	TOTAL PLAN	LOOK-BACK MINUTES
1	3/5/2012	Mon			0	0	0	0	0	0	0
2	3/6/2012	Tue	5Day		45	0	60	0	105	0	105
3	3/7/2012	Wed	5Day		70	70	70	70	140	140	245
4	3/8/2012	Thu	5Day		60	60	75	75	135	135	380
5	3/9/2012	Fri	5Day		70	70	70	70	140	140	520
6	3/10/2012	Sat	5Day		0	0	30	30	30	30	550
7	3/11/2012	Sun	5Day		30	30	0	0	30	30	580
8	3/12/2012	Mon	5Day	U	70	70	70	70	140	140	720
9	3/13/2012	Tue			65	65	70	70	135	135	750
10	3/14/2012	Wed			65	65	65	65	130	130	740
11	3/15/2012	Thu			65	65	70	70	135	135	740
12	3/16/2012	Fri	14Day		65	65	65	65	130	130	730
13	3/17/2012	Sat	14Day		30	30	30	30	60	60	760
14	3/18/2012	Sun	14Day		0	0	0	0	0	0	730
15	3/19/2012	Mon	14Day		65	65	65	65	130	130	720
16	3/20/2012	Tue	14Day		65	65	70	70	135	135	720
17	3/21/2012	Wed	14Day		66	65	65	65	131	130	721
18	3/22/2012	Thu	14Day	U	70	70	65	65	135	135	721
19	3/23/2012	Fri	OMRA		0	0	70	70	70	70	661
20	3/24/2012	Sat	OMRA		30	30	30	30	60	60	661
21	3/25/2012	Sun	OMRA		65	65	0	0	65	65	726
22	3/26/2012	Mon	OMRA		67	65	65	65	132	130	728
23	3/27/2012	Tue	OMRA		65	65	65	65	130	130	723
24	3/28/2012	Wed	OMRA		40	65	0	0	40	65	632
25	3/29/2012	Thu	OMRA	V	15	15	15	15	30	30	527
26	3/30/2012	Fri	30Day		65	65	65	65	130	130	587
27	3/31/2012	Sat	30Day		30	30	30	30	60	60	587
28	4/1/2012	Sun	30Day		0	0	0	0	0	0	522
29	4/2/2012	Mon	30Day		70	70	70	70	140	140	530
30	4/3/2012	Tue	30Day		65	65	65	65	130	130	530
31	4/4/2012	Wed	30Day		65	65	65	65	130	130	620
32	4/5/2012	Thu	30Day	U	65	65	65	65	130	130	720
33	4/6/2012	Fri			33	30	59	65	92	95	682
34	4/7/2012	Sat			30	30	30	30	60	60	682
35	4/8/2012	Sun			0	0	0	0	0	0	682
36	4/9/2012	Mon			60	60	30	30	90	90	632
37	4/10/2012	Tue			0	0	0	0	0	0	502

The yellow bands indicate ARD dates, and the orange band indicates a COT reporting date. As the table shows, for the first 23 days of **and the orange band indicates a COT reporting date**. As the table shows, for the first 23 days of **and the orange band indicates a COT reporting date**. As the table shows, for the first 23 days of **and the orange band indicates a COT reporting date**. As the table shows, for the first 23 days of **and the orange band indicates a COT reporting date**. As the table shows, for the first 23 days of **and the orange band indicates** a COT reporting date. As the table shows, for the first 24 days, however, the Program Director suddenly dropped the amount of **and the orange band physical therapy to 0 and 15 minutes**, respectively. Similarly, the table indicates that, for the first 24 days of **and the orange band therapy each** birector typically planned that she would receive 65 minutes of occupational therapy each weekday. On the 25th day of her stay, however, the Program Director suddenly dropped the

would receive 65 or 70 minutes of both physical and occupational therapy each weekday. The records of her stay show no clinical justification for the sudden drop in the amount of therapy provided to **an any clinical justification** for the following sudden increase in the amount of therapy provided to her.

71. Such sudden swings occurred at other RehabCare-served facilities. An example of another patient who experienced such a clinically unjustified swing is **19**, who, at 89 years-old, was at Ross Manor in December 2012 and January 2013 after a stay in a hospital where she had been admitted with, among other things, dementia, dehydration, and renal failure. Below is a table showing the daily minutes of therapy that **19** received during her stay at Ross Manor:

MCR Day	Date Range	Day	ARDs	RUG	OT	OT Plan	PT	PT Plan	ST	ST Plan	TOTAL	TOTAL PLAN	LOOK-BACK MINUTES
1	12/20/2012	Thu			59	0	0	0	0	0	59	0	59
2	12/21/2012	Fri	5Day		76	60	35	60	0	0	111	120	170
3	12/22/2012	Sat	5Day		33	30	30	30	0	0	63	60	233
4	12/23/2012	Sun	5Day		30	30	30	30	0	0	60	60	293
5	12/24/2012	Mon	5Day		60	60	78	65	63	34	201	159	494
6	12/25/2012	Tue	5Day		0	0	0	0	0	0	0	0	494
7	12/26/2012	Wed	5Day		72	72	50	50	36	34	158	156	652
8	12/27/2012	Thu	5Day	U	65	65	58	58	33	33	156	156	749
9	12/28/2012	Fri	14Day		60	60	35	35	20	15	115	110	753
10	12/29/2012	Sat	14Day		0	0	8	60	0	0	8	60	698
11	12/30/2012	Sun	14Day		0	0	0	0	0	0	0	0	638
12	12/31/2012	Mon	14Day		50	50	20	20	32	30	102	100	539
13	1/1/2013	Tue	14Day		37	30	0	0	0	0	37	30	576
14	1/2/2013	Wed	14Day	V	36	36	31	31	19	15	86	82	504
15	1/3/2013	Thu	OMRA		72	70	45	45	30	30	147	145	495
16	1/4/2013	Fri	OMRA		60	60	53	48	30	30	143	138	523
17	1/5/2013	Sat	OMRA		0	0	0	0	0	0	0	0	515
18	1/6/2013	Sun	OMRA		0	0	55	103	0	0	55	103	570
19	1/7/2013	Mon	OMRA		60	60	60	55	21	20	141	135	609
20	1/8/2013	Tue	OMRA		65	65	0	0	30	30	95	95	667
21	1/9/2013	Wed	OMRA	U	65	65	44	44	33	30	142	139	723
22	1/10/2013	Thu			61	60	55	55	26	25	142	140	718
23	1/11/2013	Fri			60	60	53	53	29	30	142	143	717
24	1/12/2013	Sat			0	0	0	0	0	0	0	0	717
25	1/13/2013	Sun			0	0	0	0	0	0	0	0	662
26	1/14/2013	Mon			60	60	56	56	30	30	146	146	667
27	1/15/2013	Tue			73	73	73	73	0	0	146	146	718
28	1/16/2013	Wed			72	72	72	72	0	0	144	144	720

The yellow bands indicate ARD dates, and the orange bands indicate COT reporting dates. As the table indicates, RehabCare reported providing with therapy at the Ultra High RUG level as of her 5-day ARD and as of her first COT date (day 21), but reported providing her with only 504 minutes of therapy, just over the Very High level, as of the intervening ARD (day 14). The table shows that she was generally scheduled for physical and occupational therapy sessions of either 30 or 60 minutes. After the 5-day ARD, her schedule remained consistent, but, on December 29, 2012, she only received 8 minutes of physical therapy even though 60 had been scheduled. Rather than continuing with their typical schedule for over the next several days, RehabCare scheduled her for fewer minutes of therapy than she usually received. By reducing the number of minutes during the latter half of this assessment period, RehabCare was able to optimize its utilization rate for this patient. Once this 14-day assessment had passed, the program manager immediately began scheduling for higher amounts of therapy again, and RehabCare reported that, during the next assessment period, it had provided her with

723 minutes of therapy – just over the minimum to bill at the Ultra High RUG level. There was no clinical justification for the sudden increase in the amount of therapy provided to after her 14-day assessment period, and the claims for those periods are false. Data reflecting those claims are included in Exhibit 5.

Focus on Increasing Average Length of Stay in Rehabilitation

72. Although RehabCare's SNF customers promote their ability to rehabilitate patients as quickly as possible, RehabCare often evaluated its Program Directors on their ability to increase, rather than decrease, patients' average lengths of stay at RehabCare-served facilities. For example, on January 19, 2009, Colleen Jones, a RehabCare Senior Vice President responsible for the Western United States, sent an e-mail to dozens of RehabCare managers telling them that one of RehabCare's "key performance indicators" for 2009 would be increasing average lengths of stay. A copy of this e-mail is attached as Exhibit 41. Likewise, RehabCare's Polaris Group audit affiliate would advise facilities of the "opportunity for improvement" whenever their average lengths of stay fell below the averages at other facilities. *See, e.g.,* Exhibit 42. Indeed, in describing the "Target" for Medicare Part A average length of stay, the RehabCare Program Director manual stated that "the majority of patients are on [Medicare Part A] caseload 35 days." Exhibit 3 at KHC_RHB-0181714.

73. Consequently, RehabCare managers regularly encouraged facility Program Directors and staff to increase average lengths of stay, often without regard for clinical necessity. For example, in January 2012, a RehabCare Area Director in Massachusetts set a goal of "increas[ing] area [length of stay] by 2 days year over year." A copy of the e-mail reflecting this goal is attached as Exhibit 43. Then, during a call with her Program Directors on May 7, 2012, another Massachusetts RehabCare Area Director, Ms. DiGregorio-Wolfe, asked her subordinates

to share their "tricks" for "keeping [patients] in the building longer."

74. The effects of RehabCare's focus on extending patients' lengths of stay ranged from pressure on therapists to keep patients longer than clinically necessary to more explicit directives from RehabCare Program Directors overruling therapists' recommendations to discharge patients. In either case, RehabCare's practice artificially increased the size of the ensuing claims to Medicare.

75. At the Ferncliff SNF in Rhinebeck, New York, the RehabCare Program Director, Mr. Grant, regularly overruled the clinical judgment and discharge recommendations of Ferncliff therapy providers, keeping Medicare Part A patients on therapy for days or weeks after the point in time at which they should have been discharged. According to one Ferncliff therapy assistant, after she advised Mr. Grant that certain Medicare Part A patients remained on her therapy schedule even after she had recommended they be discharged from therapy, Mr. Grant told her: "They're staying their 100 days" (a reference to the limit on the amount of days Medicare covers under the Part A SNF benefit). Under Mr. Grant's management, according to the therapy assistant, it was often the practice that "Med A patient[s] [were] kept on for at least 100 days unless they died. Or went out to the hospital." Another Ferncliff therapy assistant testified that patients she had recommended for discharge continued to receive therapy "[a]ll the time." Yet another Ferncliff therapy assistant said that Mr. Grant ignored the discharge recommendations of treating therapists "quite often," despite instances where patients either no longer needed therapy, had plateaued, or were so sick that therapy was "unfeasible." To avoid confrontation with a treating therapy provider when he chose to ignore the provider's discharge recommendation, Mr. Grant often switched the patient in question away from that provider to a new provider who did not know the patient's history. These practices resulted in the provision of

unnecessary or unreasonable therapy to numerous Ferncliff patients.

76. The pressure to extend patient length of stay without clinical justification was similar at the Wingate SNF in Haverhill, Massachusetts. The following are examples of Wingate at Haverhill patients whom RehabCare failed to discharge from therapy notwithstanding the clinical recommendations of their treating therapy personnel:

a. Wingate at Haverhill

was a 97-year-old patient at the Wingate SNF in Haverhill, In early 2013, Massachusetts, where she had been admitted following a fall at her home. On April 8, 2013, after had been at the Haverhill SNF for over 70 days, her treating speech therapist recommended that she be discharged from speech therapy on April 10, 2013. A copy of the therapist's note reflecting this recommendation is attached as Exhibit 44. The speech therapist had determined that discharging on that date was clinically appropriate. Subsequently, however, RehabCare's acting Program Director (who was not a speech therapist) approached the speech therapist and asked her not to discharge that day, but rather to extend her discharge date by one day to April 11, 2013. A copy of the therapist's note of this conversation is attached as Exhibit 45. Then, on April 10, 2013, a second RehabCare acting Program Director approached the same speech therapist and asked her to extend speech therapy discharge date by yet another day, to April 12, 2013. See id. When the speech discharge date again, the acting therapist asked why she was being asked to delay Program Director told her that "the 'lookback period' needed to have these [additional] minutes so that they would get a 'bigger reimbursement." Id. The RehabCare acting Program Director did not provide a clinical justification for extending discharge date, nor was there any clinical justification. Against the clinical judgment of the speech therapist, the RehabCare

acting Program Director then scheduled for 40 minutes of speech therapy on April 11, 2013, and 30 minutes of speech therapy on April 12, 2013. Copies of the speech therapist's schedules for these dates are attached as Exhibit 47. The speech therapist subsequently reported treating for 41 minutes on April 11, 2013, and 30 minutes on April 12, 2013, for a total of 71 additional minutes. Postponing discharge from speech therapy by two days and providing her with 71 additional minutes of therapy on those days did, in fact, enable RehabCare to achieve a "bigger reimbursement," as the RehabCare Program Directors had intended. Because of the additional minutes, RehabCare was able to report on April 12, 2013,

next COT reporting date, that during the prior week it had provided her with 723 minutes of total therapy, just over the minimum necessary to maintain her reimbursement at the Ultra High RUG level. Because the underlying therapy was not reasonable and necessary, the claim for the treatment provided during that period was false. Attached as Exhibit 48 are a copy of RehabCare's report to Wingate that it treated at the Ultra High level throughout her stay and Wingate's subsequent claim to Medicare for that treatment. Data reflecting the claims for the aforementioned patient is also included in Exhibit 5.

b. , Wingate at Haverhill

On March 2, 2012, a 93-year-old man, was admitted to Wingate at Haverhill after being hospitalized with back pain. On March 5, 2012, he began physical therapy. On March 20, 2012, his treating physical therapist recommended that he be discharged from physical therapy. Nonetheless, consistent with corporate directives from RehabCare and Wingate to increase lengths of stay in order to increase revenue, RehabCare did not discharge

from physical therapy until March 26, 2012. The physical therapy provided to after March 20, 2012, was not reasonable and necessary, and the claim to Medicare

for that treatment was false. Data reflecting that claim is included in Exhibit 5.

Substituting Physical and Occupational Therapy for Speech Therapy

77. As their separate training and licensure requirements make clear, physical therapy, occupational therapy, and speech therapy are separate disciplines: the primary skills of the therapists in each discipline are distinct, as are the clinical issues that each discipline is best equipped to address.

78. The costs of delivering each therapy discipline can differ, too. Speech therapy, in particular, was relatively expensive for RehabCare to provide: because speech therapy was needed less often than the other therapy disciplines, RehabCare often provided speech therapy with independent contractors who were more expensive than employees. Thus, a RehabCare Area Director commented in 2012 that: "ST is expensive.... Please manage [the speech therapist's] hours...." A copy of the e-mail containing this statement is attached as Exhibit 49.

79. As a consequence of the relatively high cost of providing speech therapy, RehabCare engaged in a practice of scheduling speech therapy more intensively during assessment reference periods. One independent speech therapist who worked for RehabCare referred to this practice as using speech therapy to "fill the pie." In other words, RehabCare Program Directors would schedule speech therapy for a patient when it was necessary to obtain additional therapy minutes to achieve a targeted RUG level, not because of the clinical needs of the patient. As one RehabCare Program Director observed in a December 2011 e-mail to her Area Director, "We have been trying to pull in speech therapy in order to achieve higher RUGS." A copy of this e-mail is attached as Exhibit 50.

80. In many cases where a patient was receiving all three therapy disciplines at a RehabCare-served facility, the patient would be discharged from speech therapy long before

being discharged from either of the other two therapy disciplines. In these circumstances, RehabCare often engaged in a practice of then increasing the scheduled amounts of therapy from the other two therapy disciplines so that RehabCare could maintain the patient at the same RUG level. There was no clinical justification for providing these increased amounts of physical and occupational therapy after patients were discharged from speech therapy. Examples of RehabCare engaging in this fraudulent practice follow:

a. , Terence Cardinal Cooke (New York, NY)

During the first two weeks of patient s 2013 stay at the Terence Cardinal Cooke SNF in New York, the RehabCare Program Director typically planned that would receive 60 minutes of occupational therapy, 50 or 60 minutes of physical therapy, and 35 minutes of speech therapy per weekday. After the speech therapy ended on the 13th day of

s stay, the Program Director suddenly increased the normal schedule of occupational and physical therapy to 72 minutes of each per weekday. This increase enabled RehabCare to continue reporting that it was treating at the Ultra High RUG level. There was no clinical justification for the increase, however, and the claims based on this increase were false. A detailed table showing the daily minutes of therapy RehabCare reported providing to

is below:

MCR Day	Date Range	Day	ARDs	RUG	ОТ	OT Plan	PT	PT Plan	ST	ST Plan	TOTAL	TOTAL PLAN	LOOK-BACK MINUTES
1	2/28/2013	Thu			0	0	0	0	0	0	0	0	0
2	3/1/2013	Fri	5Day		45	0	45	0	0	0	90	0	90
3	3/2/2013	Sat	5Day		60	0	60	0	0	0	120	0	210
4	3/3/2013	Sun	5Day		0	0	0	0	0	0	0	0	210
5	3/4/2013	Mon	5Day		60	60	60	60	0	0	120	120	330
6	3/5/2013	Tue	5Day		60	60	60	60	0	0	120	120	450
7	3/6/2013	Wed	5Day		75	75	52	52	45	15	172	142	622
8	3/7/2013	Thu	5Day	U	60	60	50	50	35	35	145	145	767
9	3/8/2013	Fri	14Day		60	60	50	50	35	35	145	145	822
10	3/9/2013	Sat	14Day		0	0	0	0	0	0	0	0	702
11	3/10/2013	Sun	14Day		0	0	0	0	0	0	0	0	702
12	3/11/2013	Mon	14Day		60	60	50	50	35	35	145	145	727
13	3/12/2013	Tue	14Day	U	60	60	50	50	35	35	145	145	752
14	3/13/2013	Wed			75	72	72	72	0	0	147	144	727
15	3/14/2013	Thu			75	72	48	48	0	0	123	120	705
16	3/15/2013	Fri			75	72	72	72	0	0	147	144	707
17	3/16/2013	Sat			0	0	32	30	0	0	32	30	739
18	3/17/2013	Sun			0	0	0	0	0	0	0	0	739
19	3/18/2013	Mon			75	75	72	72	0	0	147	147	741
20	3/19/2013	Tue			65	65	65	65	0	0	130	130	726
21	3/20/2013	Wed	30Day		75	72	72	72	0	0	147	144	726
22	3/21/2013	Thu	30Day		75	72	72	72	0	0	147	144	750
23	3/22/2013	Fri	30Day		75	72	72	72	0	0	147	144	750
24	3/23/2013	Sat	30Day		0	0	0	0	0	0	0	0	718
25	3/24/2013	Sun	30Day		0	0	0	0	0	0	0	0	718
26	3/25/2013	Mon	30Day		75	72	72	72	0	0	147	144	718
27	3/26/2013	Tue	30Day	U	75	72	72	72	0	0	147	144	735
28	3/27/2013	Wed			0	0	0	0	0	0	0	0	588
29	3/28/2013	Thu			75	72	72	72	0	0	147	144	588
30	3/29/2013	Fri			75	72	72	72	0	0	147	144	588
31	3/30/2013	Sat			72	72	72	72	0	0	144	144	732
32	3/31/2013	Sun			0	0	0	0	0	0	0	0	732
33	4/1/2013	Mon			72	72	72	72	0	0	144	144	729
34	4/2/2013	Tue			72	72	72	72	0	0	144	144	726
35	4/3/2013	Wed			72	72	72	72	0	0	144	144	870
36	4/4/2013	Thu			72	72	72	72	0	0	144	144	867
37	4/5/2013	Fri			72	72	72	72	0	0	144	144	864
38	4/6/2013	Sat			0	0	0	0	0	0	0	0	720
39	4/7/2013	Sun			0	0	0	0	0	0	0	0	720
40	4/8/2013	Mon			75	72	72	72	0	0	147	144	723
41	4/9/2013	Tue			75	72	72	72	0	0	147	144	726
42	4/10/2013	Wed			72	72	72	72	0	0	144	144	726
43	4/11/2013	Thu			72	72	72	72	0	0	144	144	726
44	4/12/2013	Fri			72	72	72	72	0	0	144	144	726
45	4/13/2013	Sat			0	0	0	0	0	0	0	0	726
46	4/14/2013	Sun			0	0	0	0	0	0	0	0	726
47	4/15/2013	Mon			75	72	72	72	0	0	147	144	726
48	4/16/2013	Tue			72	72	72	72	0	0	144	144	723
49	4/17/2013	Wed			50	50	50	50	0	0	100	100	679
50	4/18/2013	Thu			30	30	0	0	0	0	30	30	565
51	4/19/2013	Fri			0	0	0	0	0	0	0	0	421

Included in Exhibit 5 is data reflecting the claims that the Terence Cardinal Cooke SNF

submitted for ostensibly providing care to

at the Ultra High RUG level throughout

her stay.

b.

Terence Cardinal Cooke (New York, NY)

During the first 11 days of patient 's 2013 stay at the Terence Cardinal Cooke SNF in New York, the RehabCare Program Director typically planned that would receive 40 minutes of occupational therapy, 40 minutes of physical therapy, and 30 minutes of speech therapy per weekday. When the speech therapy ended on the 11th day of

s stay, the Program Director suddenly increased the normal schedule of occupational and physical therapy to 72 minutes of each per weekday. This increase enabled RehabCare to continue reporting that it was treating **and the Ultra High RUG level**. There was no clinical justification for the increase, however, and the claims based on this increase were false. A detailed table showing the daily minutes of therapy RehabCare reported providing to

is below:

MCR Day	Date Range	Day	ARDs	RUG	OT	OT Plan	PT	PT Plan	ST	ST Plan	TOTAL	TOTAL PLAN	LOOK-BACK MINUTES
1	7/5/2013	Fri			0	0	0	0	0	0	0	0	0
2	7/6/2013	Sat	5Day		71	0	72	0	0	0	143	0	143
3	7/7/2013	Sun	5Day		0	0	0	0	0	0	0	0	143
4	7/8/2013	Mon	5Day		50	50	50	50	45	30	145	130	288
5	7/9/2013	Tue	5Day		40	40	40	40	30	30	110	110	398
6	7/10/2013	Wed	5Day		40	40	40	40	30	30	110	110	508
7	7/11/2013	Thu	5Day		40	40	40	40	30	30	110	110	618
8	7/12/2013	Fri	5Day	U	60	60	60	60	30	30	150	150	768
9	7/13/2013	Sat	14Day		0	0	0	0	0	0	0	0	625
10	7/14/2013	Sun	14Day		0	0	0	0	0	0	0	0	625
11	7/15/2013	Mon	14Day		72	72	72	72	30	30	174	174	654
12	7/16/2013	Tue	14Day		72	72	72	72	0	0	144	144	688
13	7/17/2013	Wed	14Day	U	72	72	72	72	0	0	144	144	722
14	7/18/2013	Thu			72	72	72	72	0	0	144	144	756
15	7/19/2013	Fri			72	72	72	72	0	0	144	144	750
16	7/20/2013	Sat			0	0	0	0	0	0	0	0	750
17	7/21/2013	Sun			0	0	0	0	0	0	0	0	750
18	7/22/2013	Mon			72	72	72	57	0	0	144	129	720
19	7/23/2013	Tue			72	72	72	72	0	0	144	144	720
20	7/24/2013	Wed			72	72	72	72	0	0	144	144	720
21	7/25/2013	Thu	30Day		72	72	72	72	0	0	144	144	720
22	7/26/2013	Fri	30Day		72	72	72	72	0	0	144	144	720
23	7/27/2013	Sat	30Day		0	0	0	0	0	0	0	0	720
24	7/28/2013	Sun	30Day		0	0	0	0	0	0	0	0	720
25	7/29/2013	Mon	30Day		72	72	72	72	0	0	144	144	720
26	7/30/2013	Tue	30Day		72	72	72	72	0	0	144	144	720
27	7/31/2013	Wed	30Day	U	72	72	72	72	0	0	144	144	720
28	8/1/2013	Thu			72	72	72	72	0	0	144	144	720
29	8/2/2013	Fri			75	72	72	72	0	0	147	144	723
30	8/3/2013	Sat			0	0	0	0	0	0	0	0	723
31	8/4/2013	Sun			0	0	0	0	0	0	0	0	723
32	8/5/2013	Mon			72	72	72	72	0	0	144	144	723
33	8/6/2013	Tue			72	72	72	72	0	0	144	144	723
34	8/7/2013	Wed			72	72	72	72	0	0	144	144	723
35	8/8/2013	Thu			72	72	72	72	0	0	144	144	723
36	8/9/2013	Fri			72	72	72	72	0	0	144	144	720
37	8/10/2013	Sat			0	0	0	0	0	0	0	0	720
38	8/11/2013	Sun			0	0	0	0	0	0	0	0	720
39	8/12/2013	Mon			72	72	72	72	0	0	144	144	720
40	8/13/2013	Tue			72	72	72	72	0	0	144	144	720
41	8/14/2013	Wed			72	72	72	72	0	0	144	144	720
42	8/15/2013	Thu			72	72	72	72	0	0	144	144	720
43	8/16/2013	Fri			0	0	0	0	0	0	0	0	576

Included in Exhibit 5 is data showing the claims that the Terence Cardinal Cooke SNF submitted for ostensibly providing care to the Ultra High RUG level throughout his stay.

, Bedford Court (Silver Spring, MD)

During the first 23 days of patient s 2011 stay at the Bedford Court SNF in

Silver Spring, Maryland, the RehabCare Program Director typically planned that

c.

would receive 50 minutes of occupational therapy, 50 minutes of physical therapy, and 35 or 40

minutes of speech therapy per weekday. After the speech therapy ended on the 23rd day of

's stay, the Program Director suddenly increased the normal schedule of occupational

and physical therapy to 70 or 72 minutes of each per weekday. This increase enabled RehabCare at the Ultra High RUG level. There was no to continue reporting that it was treating clinical justification for the increase, however, and the claims based on this increase were false. A detailed table showing the daily minutes of therapy RehabCare reported providing to

MCR Day	Date Range	Day	ARDs	RUG	OT	OT Plan	PT	PT Plan	ST	ST Plan	TOTAL	TOTAL PLAN	LOOK-BACK MINUTES
1	8/23/2011	Tue			0	0	0	0	0	0	0	0	0
2	8/24/2011	Wed	5Day		54	54	48	48	40	40	142	142	142
3	8/25/2011	Thu	5Day		55	55	66	66	35	35	156	156	298
4	8/26/2011	Fri	5Day		0	0	59	55	35	35	94	90	392
5	8/27/2011	Sat	5Day		50	50	0	0	0	0	50	50	442
6	8/28/2011	Sun	5Day		0	0	0	0	0	0	0	0	442
7	8/29/2011	Mon	5Day		65	50	50	50	40	40	155	140	597
8	8/30/2011	Tue	5Day	U	85	85	0	0	40	40	125	125	722
9	8/31/2011	Wed	14Day		50	50	50	50	40	40	140	140	720
10	9/1/2011	Thu	14Day		50	50	50	50	35	35	135	135	699
11	9/2/2011	Fri	14Day		40	40	40	40	35	35	115	115	720
12	9/3/2011	Sat	14Day	U	0	0	51	51	0	0	51	51	721
13	9/4/2011	Sun			0	0	0	0	0	0	0	0	721
14	9/5/2011	Mon			0	0	0	0	0	0	0	0	566
15	9/6/2011	Tue			51	50	51	50	40	40	142	140	583
16	9/7/2011	Wed			56	50	54	50	40	40	150	140	593
17	9/8/2011	Thu			50	50	50	50	40	40	140	140	598
18	9/9/2011	Fri			36	50	50	50	25	40	111	140	594
19	9/10/2011	Sat			50	30	50	50	0	0	100	80	643
20	9/11/2011	Sun			0	0	0	0	0	0	0	0	643
21	9/12/2011	Mon			35	35	35	35	20	20	90	90	733
22	9/13/2011	Tue			45	45	45	45	35	35	125	125	716
23	9/14/2011	Wed			50	50	50	50	35	35	135	135	701
24	9/15/2011	Thu	30Day		74	72	72	72	0	0	146	144	707
25	9/16/2011	Fri	30Day		72	72	72	72	0	0	144	144	740
26	9/17/2011	Sat	30Day		0	0	0	0	0	0	0	0	640
27	9/18/2011	Sun	30Day		0	0	0	0	0	0	0	0	640
28	9/19/2011	Mon	30Day		72	72	72	72	0	0	144	144	694
29	9/20/2011	Tue	30Day		72	72	72	72	0	0	144	144	713
30	9/21/2011	Wed	30Day	U	73	72	72	72	0	0	145	144	723
31	9/22/2011	Thu			70	70	78	70	0	0	148	140	725
32	9/23/2011	Fri			70	70	71	70	0	0	141	140	722
33	9/24/2011	Sat			0	0	0	0	0	0	0	0	722
34	9/25/2011	Sun			0	0	0	0	0	0	0	0	722
35	9/26/2011	Mon			0	0	70	70	0	0	70	70	648
36	9/27/2011	Tue			70	70	70	70	0	0	140	140	644
37	9/28/2011	Wed			71	70	73	70	0	0	144	140	643

is below:

Included in Exhibit 5 is data showing the claims that the Bedford Court SNF submitted for

ostensibly providing care to

d.

at the Ultra High RUG level throughout his stay.

Broomall Rehabilitation and Nursing Center (Broomall, PA)

was 92-years-old and a long-term resident of Broomall Rehabilitation and

Nursing Center in Broomall, Pennsylvania. During the first 29 days of

s Medicare

Part A stay starting on September 16, 2011, the RehabCare Program Director typically planned that would receive 55 minutes of occupational therapy, 55 minutes of physical therapy, and 35 minutes of speech therapy per weekday. After the speech therapy ended on the 29th day of stay, RehabCare suddenly began providing 72 minutes each of occupational and physical therapy per weekday. This increase enabled RehabCare to continue reporting that it was treating at the Ultra High RUG level. There was no clinical justification for the increase however, and the claims based on this increase were false. A detailed table showing the daily minutes of therapy RehabCare reported providing to

MCR Day	Date Range	Day	ARDs	RUG	OT	OT Plan	PT	PT Plan	ST	ST Plan	TOTAL	TOTAL PLAN	LOOK-BACK MINUTES
1	9/16/2011	Fri			0	0	0	0	0	0	0	0	0
2	9/17/2011	Sat	5Day		0	0	45	0	30	0	75	0	75
3	9/18/2011	Sun	5Day		0	0	0	0	0	0	0	0	75
4	9/19/2011	Mon	5Day		55	55	55	55	35	35	145	145	220
5	9/20/2011	Tue	5Day		55	55	0	0	35	35	90	90	310
6	9/21/2011	Wed	5Day		55	55	55	55	35	35	145	145	455
7	9/22/2011	Thu	5Day		55	55	60	55	35	35	150	145	605
8	9/23/2011	Fri	5Day	U	55	55	55	55	35	35	145	145	750
9	9/24/2011	Sat	14Day		0	0	0	0	0	0	0	0	675
10	9/25/2011	Sun	14Day		0	0	0	0	0	0	0	0	675
11	9/26/2011	Mon	14Day		55	55	56	55	37	35	148	145	678
12	9/27/2011	Tue	14Day		55	55	55	55	35	35	145	145	733
13	9/28/2011	Wed	14Day	U	55	55	55	55	35	35	145	145	733
14	9/29/2011	Thu	2.001	-	55	110	60	55	35	35	150	200	733
15	9/30/2011	Fri			55	55	55	55	35	35	145	145	733
16	10/1/2011	Sat			0	0	0	0	0	0	0	0	733
17	10/2/2011	Sun			0	0	0	0	0	0	0	0	733
18	10/3/2011	Mon			55	55	55	55	35	35	145	145	730
19	10/4/2011	Tue			55	55	55	55	35	35	145	145	730
20	10/5/2011	Wed			55	55	55	55	35	35	145	145	730
21	10/6/2011	Thu			55	55	55	55	35	35	145	145	725
22	10/7/2011	Fri			55	55	55	55	35	35	145	145	725
23	10/8/2011	Sat			0	0	0	0	0	0	0	0	725
24	10/9/2011	Sun	30Dav		0	0	0	0	0	0	0	0	725
25	10/10/2011	Mon	30Day		55	55	55	55	34	35	144	145	724
26	10/11/2011	Tue	30Day		55	55	55	55	34	35	144	145	723
20	10/12/2011	Wed	30Day		55	55	55	55	34	35	144	145	722
28	10/13/2011	Thu	30Day		55	55	55	55	34	35	144	145	721
29	10/13/2011	Fri	30Day		55	55	55	55	35	35	144	145	721
30	10/15/2011	Sat	30Day	U	0	0	0	0	0	0	0	0	721
30		Sun	SUDay	•	0	0	0	0	0	0	0	0	721
32	10/16/2011 10/17/2011	Mon			72	55	72	55	0	0	144	110	721
32	10/17/2011	Tue			72	55	72	55	0	0	144	110	721
34	10/18/2011	Wed			72	55	72	55	0	0	144	110	721
35	10/19/2011	Thu			72	55	72	55	0	0	144	110	721
35	10/20/2011	Fri			72	72	72	72	0	0	144	110	721
30	10/22/2011	Sat			0	0	0	0	0	0	0	0	720
38		Sun			0	0	0	0	0	0	0	0	720
38	10/23/2011	Mon			72	72	72	72	0	0	144	0 144	720
40	10/24/2011 10/25/2011	Tue			72	72	72	72	0	0	144	144	720
40	10/25/2011	Wed			72	72	72	72	0	0	144	144	720
41 42					72		+ +		0	0	144		720
42	10/27/2011	Thu			50	72	72	72	0	0		144 144	
	10/28/2011	Fri				72	72		-		122		698
44	10/29/2011	Sat			0	0	0	0	0	0	0	0	698
45	10/30/2011	Sun			0	0	0	0	0	0	0	0	698
46	10/31/2011	Mon			50	72	50	72	0	0	100	144	654
47	11/1/2011	Tue			51	72	50	72	0	0	101	144	611
48	11/2/2011	Wed			17	72	15	72	0	0	32	144	499

Included in Exhibit 5 is data showing the claims that Broomall Rehabilitation and Nursing

Center submitted for ostensibly providing care to

at the Ultra High RUG level

throughout all but the last several days of her stay.

e.

Citizens Care (Frederick, MD)

During the first 12 days of patient

stay at the Citizens Care SNF in

Frederick, Maryland, the RehabCare Program Director typically planned that would receive 55 minutes or less of occupational therapy, 55 minutes or less of physical therapy, and 45 minutes or less of speech therapy per weekday. After the speech therapy ended on the 13th day of stay, the RehabCare Program Director suddenly increased the normal schedule of occupational and physical therapy to 72 minutes of each discipline per weekday. This increase enabled RehabCare to continue reporting that it was treating at the Ultra High RUG level. There was no clinical justification for the increase in physical or occupational therapy, however, and the claims for therapy based on those increases were false. A detailed table showing the daily minutes of therapy RehabCare reported providing to the increase is below:

MCR Day	Date Range	Day	ARDs	RUG	ОТ	OT Plan	PT	PT Plan	ST	ST Plan	TOTAL	TOTAL PLAN	LOOK-BACK MINUTES
1	9/4/2013	Wed			0	0	0	0	0	0	0	0	0
2	9/5/2013	Thu	5Day		40	55	50	55	55	35	145	145	145
3	9/6/2013	Fri	5Day		48	55	55	55	40	35	143	145	288
4	9/7/2013	Sat	5Day		35	35	0	0	0	0	35	35	323
5	9/8/2013	Sun	5Day		0	0	0	0	0	0	0	0	323
6	9/9/2013	Mon	5Day		23	45	45	45	35	35	103	125	426
7	9/10/2013	Tue	5Day		55	55	55	55	45	45	155	155	581
8	9/11/2013	Wed	5Day	U	59	55	55	55	45	45	159	155	740
9	9/12/2013	Thu	14Day		41	45	55	55	17	15	113	115	708
10	9/13/2013	Fri	14Day		55	55	0	0	15	15	70	70	635
11	9/14/2013	Sat	14Day		0	0	0	0	0	0	0	0	600
12	9/15/2013	Sun	14Day		30	30	0	0	0	0	30	30	630
13	9/16/2013	Mon	14Day	U	76	75	75	75	45	45	196	195	723
14	9/17/2013	Tue			72	72	72	72	0	0	144	144	712
15	9/18/2013	Wed			78	72	72	72	0	0	150	144	703
16	9/19/2013	Thu			60	60	72	72	0	0	132	132	722
17	9/20/2013	Fri			72	72	60	50	0	0	132	122	784
18	9/21/2013	Sat			0	0	0	0	0	0	0	0	784
19	9/22/2013	Sun			0	0	32	30	0	0	32	30	786
20	9/23/2013	Mon			65	65	65	65	0	0	130	130	720
21	9/24/2013	Tue			72	72	72	72	0	0	144	144	720
22	9/25/2013	Wed			75	72	72	72	0	0	147	144	717
23	9/26/2013	Thu			38	40	72	72	0	0	110	112	695
24	9/27/2013	Fri			72	72	73	72	0	0	145	144	708
25	9/28/2013	Sat			43	35	0	0	0	0	43	35	751
26	9/29/2013	Sun			0	0	0	0	0	0	0	0	719
27	9/30/2013	Mon			72	72	66	72	0	0	138	144	727
28	10/1/2013	Tue			0	0	0	0	0	0	0	0	583

Included in Exhibit 5 is data showing the claims that the Citizens Care SNF submitted for

ostensibly providing care to

at the Ultra High RUG level throughout her stay.

Reporting Rounded or Suspiciously Consistent Minutes of Therapy

81. RehabCare's therapists often reported that they provided therapy in amounts that

demonstrated improbable patterns of therapy delivery that RehabCare's affiliate, Polaris Group, warned were improper. As many of the charts in the previous section show, therapists often reported that they provided exactly the planned amount of minutes. Other therapists rounded to the nearest five-minute increment.

82. Polaris Group began warning RehabCare about these practices of "rounded minutes" or "consistent minutes" as early as 2009. In a report from an audit of the Blaire House of Milford SNF on December 15, 2009, Polaris Group pointed out that rounding minutes was improper and prohibited by the RAI Manual: "The RAI manual clearly states 'actual minutes'. The RAI manual . . . includes language to 'not round to the nearest 5-minute increment."⁵ A copy of this audit report is attached as Exhibit 63.

83. In another audit report on December 5, 2011, concerning Brandon Woods at Dartmouth, a Polaris Group auditor highlighted a patient where "a majority of treatments [were] at exactly 72 minutes in duration," and the auditor then warned that "actual minutes of treatment should be recorded." ⁶ A copy of this audit report is attached as Exhibit 64. Despite this warning, audits at Brandon Woods of Dartmouth found recurring instances of RehabCare failing to report actual minutes of therapy in 2012 and 2013. *See* Exhibit 65 (October 4, 2012 Audit) ("A pattern was discovered of rounding treatments to either the nearest 5 minute increment, or the same number of treatment minutes for multiple treatments. Seventy-two was a favorite number for treatment duration. Each patient reviewed had some pattern of rounding the treatment duration.

⁵ The full text of the relevant provision of the RAI Manual states: "Record the actual minutes of therapy. **Do not round therapy minutes (e.g., reporting [] to the nearest 5th minute[)]**." RAI Manual, Ch. 3 at O-19 (Oct. 2013) (emphasis in original).

⁶ Notably, where 72 minutes are provided across two therapy disciplines each weekday for one week, the total amounts to 720 minutes – exactly the minimum necessary to achieve the Ultra High RUG.

Eight of the 11 MDSs were within 10 minutes of the minimum number of minutes needed to achieve the Rehab RUG.... *Recommendation*: Actual minutes of treatment should be recorded."); Exhibit 66 (November 5, 2013, Audit) ("All charts audited had rounding of total minutes per day.... *Recommendation*: Actual minutes should be recorded.").

84. In a report from an audit on December 6, 2011, Polaris Group likewise alerted RehabCare that, at the Brandon Woods of New Bedford SNF, there was a pattern for some patients where "PT and OT us[ed] the same duration for multiple treatments," and "one patient had a majority of treatments at exactly 72 minutes in duration." A copy of this audit report is attached as Exhibit 67. Again, RehabCare did not correct the practice of failing to report actual minutes of therapy delivered. By way of example, as the table below shows, RehabCare purportedly provided Brandon Woods of New Bedford patient with exactly 72 minutes of occupational therapy five days a week for more than seven weeks during May and June 2012.

MCR Day	Date Range	Day	ARDs	RUG	OT	OT Plan	PT	PT Plan	TOTAL	TOTAL PLAN	LOOK-BACK MINUTES
1	5/2/2012	Wed				0	0	0	40	0	40
2	5/3/2012	Thu	5Day		72	72	72	72	144	144	184
3	5/4/2012	Fri	5Day		72	72	72	72	144	144	328
4	5/5/2012	Sat	5Day		0	0	0	0	0	0	328
5	5/6/2012	Sun	5Day		Ō	0	0	0	0	0	328
6	5/7/2012	Mon	5Day		72	72	72	72	144	144	472
7	5/8/2012	Tue	5Day 5Day		72	72	72	72	144	144	616
8	5/9/2012	Wed	5Day 5Day	U	72	72	72	72	144	144	720
9	5/10/2012	Thu	14Day		72	72	72	72	144	144	720
10					-	72	72	72	144	144	720
10	5/11/2012	Fri Sat	14Day		72	0	0	0	145	0	721
	5/12/2012		14Day			-		-	-	_	
12	5/13/2012	Sun	14Day		0	0	0	0	0	0	721
13	5/14/2012	Mon	14Day		72	72	72	72	144	144	721
14	5/15/2012	Tue	14Day	U	72	72	72	72	144	144	721
15	5/16/2012	Wed			72	72	73	72	145	144	722
16	5/17/2012	Thu			72	72	73	72	145	144	723
17	5/18/2012	Fri			72	72	73	72	145	144	723
18	5/19/2012	Sat			0	0	0	0	0	0	723
19	5/20/2012	Sun			0	0	0	0	0	0	723
20	5/21/2012	Mon			72	72	72	72	144	144	723
21	5/22/2012	Tue			72	72	72	72	144	144	723
22	5/23/2012	Wed	30Day		72	72	72	72	144	144	722
23	5/24/2012	Thu	30Day		72	72	73	72	145	144	722
24	5/25/2012	Fri	30Day		72	143	0	0	72	143	649
25	5/26/2012	Sat	30Day		0	0	72	72	72	72	721
26	5/27/2012	Sun	30Day		0	0	0	0	0	0	721
27	5/28/2012	Mon	30Day		72	143	72	144	144	287	721
28	5/29/2012	Tue	30Day	U	72	72	72	72	144	144	721
29	5/30/2012	Wed			72	72	72	72	144	144	721
30	5/31/2012	Thu			72	72	72	72	144	144	720
31	6/1/2012	Fri			0	0	0	0	0	0	648
32	6/2/2012	Sat			72	0	72	0	144	0	720
33	6/3/2012	Sun			0	0	0	0	0	0	720
34	6/4/2012	Mon			72	72	72	72	144	144	720
35	6/5/2012	Tue			72	72	72	72	144	144	720
36	6/6/2012	Wed			72	72	72	72	144	144	720
37	6/7/2012	Thu			72	72	72	72	144	144	720
38	6/8/2012	Fri			72	72	72	72	144	144	864
39	6/9/2012	Sat			0	0	0	0	0	0	720
40	6/10/2012	Sun		$\left \right $	0	0	0	0	0	0	720
40					72	72	72	72	144	144	720
41	6/11/2012 6/12/2012	Mon			72	72	72	72	144	144	720
		Tue									
43	6/13/2012	Wed			72	72	72	72	144	144	720
44	6/14/2012	Thu			72	72	72	72	144	144	720
45	6/15/2012	Fri			72	72	72	72	144	144	720
46	6/16/2012	Sat			0	0	0	0	0	0	720
47	6/17/2012	Sun			0	0	0	0	0	0	720
48	6/18/2012	Mon			72	72	72	72	144	144	720
49	6/19/2012	Tue			72	72	72	72	144	144	720
50	6/20/2012	Wed			72	72	72	72	144	144	720
51	6/21/2012	Thu			72	72	72	72	144	144	720
52	6/22/2012	Fri			72	72	72	72	144	144	720
53	6/23/2012	Sat			0	0	0	0	0	0	720
54	6/24/2012	Sun	60Day		0	0	0	0	0	0	720
55	6/25/2012	Mon	60Day		72	72	74	72	146	144	722
56	6/26/2012	Tue	60Day		W	72	63	72	145	144	723

Several months later, in a report from an audit on October 3, 2012, Polaris again observed that, at Brandon Woods of New Bedford, "[a] pattern was discovered for some patients by PT and OT using the same duration for multiple treatments. A number of patients had a significant number of treatments at exactly 57 or 72 minutes in duration." A copy of this audit report is attached as Exhibit 68. The auditor further observed that Brandon Woods of New Bedford appeared to be recording consistent minutes in an effort to report the bare minimum number of minutes required

to allow the SNF to achieve a given RUG level: "Eight of 13 MDSs achieved the RUG within 10 minutes of the total needed." *Id.* Data reflecting the claims for the aforementioned patient is included in Exhibit 5.

85. In 2013, RehabCare received two Polaris Group audit reports citing improper use of consistent or rounded minutes at Blaire House of Milford. In a report dated April 24, 2013, Polaris noted that, according to one patient file it had reviewed, the patient supposedly received 19 separate treatments that were recorded in durations of exactly 66 minutes. *See* Exhibit 69. Later, in November of that same year, Polaris Group told RehabCare that an audit of a new sample of patient files showed that each file reviewed showed some pattern of rounding. *See* Exhibit 70.

86. RehabCare persistently failed accurately to report the number of minutes of billable therapy its therapists had performed, thereby creating false records that SNFs relied upon to submit claims to Medicare.

Billing Evaluation Time As Treatment Time

87. In order to circumvent the prohibition on reporting time spent on initial evaluations as therapy time, RehabCare often directed its therapists to report only a fixed amount of time -e.g., 15 or 30 minutes - as the time spent on an initial evaluation, and then to report, falsely, that any additional time spent on an initial evaluation was supposedly time spent providing therapy.

88. RehabCare provided its therapists with extensive instructions on how to conduct and document initial evaluations. Attached as Exhibit 51 are the instructions RehabCare provided for conducting physical therapy evaluations. Appended to the instructions is a sample of an evaluation report. *See id.* at KHC_RHB-0015505-07. For many therapists, the average

time spent on an initial evaluation, including preparing the evaluation report, is 45 minutes or longer.

89. RehabCare personnel have recognized the length of time that it often takes to perform initial evaluations. For example, in an August 2012 e-mail, a RehabCare Program Director advised RehabCare Regional Vice President Rona Wiedmayer that "an SLP [speech language pathology] eval take up to 90 min." A copy of the e-mail chain containing this statement is attached as Exhibit 52. Similarly, in an October 2012 email exchange, a RehabCare Program Director asked her Area Director, Lynette Kibler: "What is the golden rule for eval time? Ive always been told 30 min is ideal. My staff likes to do 45-60 min evals, stating they can't do it in 30." Ms. Kibler responded: "Every other therapist in the world is doing this in 40. I have some doing it in 15, which I think is way too short personally." A copy of this email exchange is attached as Exhibit 53 (emphasis added). In in a May 2012 e-mail, a RehabCare compliance director observed that a pattern of 15 minute evaluations is "a potential problem warranting further review." A copy of this e-mail is attached as Exhibit 54. Similarly, in a February 2013 e-mail, a RehabCare claims denial officer recognized that Medicare Administrative Contractors (which process Medicare claims from SNFs) "have complained in the past that a 15 minute eval is insufficient time to perform all the necessary assessments for a thorough evaluation and plan of treatment." A copy of this e-mail is attached as Exhibit 55.

90. Notwithstanding the RehabCare instructions to conduct thorough initial evaluations and reports, and its awareness that a pattern of 15 minute evaluations would be problematic, RehabCare directed the therapists at the Ferncliff SNF in Rhinebeck, New York, to report all initial evaluations as 15 minutes, regardless of how long the evaluations actually took, and to report the remaining evaluation time as therapy time. During the period from September

1, 2010, through August 16, 2013, RehabCare reported that 95% of its therapists' 773 initial evaluations at Ferncliff took exactly 15 minutes. For example, RehabCare reported that, on January 19, 2012, it conducted a 15-minute physical therapy initial evaluation of and provided him with 72 minutes of physical therapy. A copy of the RehabCare report of these minutes is attached as Exhibit 56. In fact, the physical therapy initial evaluation of took longer than 15 minutes, and RehabCare provided him with less than 72 minutes of physical therapy on that date. RehabCare further reported that, as of the 5-day ARD for it had provided him with a total of exactly 720 minutes of therapy (the bare minimum to achieve an Ultra High RUG). In fact, because RehabCare understated the length of the initial evaluation and overstated the amount of therapy provided to on the day of his initial physical therapy evaluation, RehabCare provided less than 720 minutes of therapy to him as of the 5-day ARD, and the resulting Ultra High RUG claim for the first 14 days of s care was false. Data reflecting that claim is included in Exhibit 5.

91. At the Terence Cardinal Cooke SNF in New York, New York, physical therapy initial evaluations regularly took 45 minutes or longer, but the RehabCare physical therapy supervisor instructed the physical therapists to report that each initial evaluation took 30 minutes and to report any remaining evaluation time as treatment time. As a result of this instruction, RehabCare reported that, during the period from September 4, 2010, to July 26, 2013, 65 percent of the 860 physical therapy initial evaluations took exactly 30 minutes. For example, RehabCare reported that, on January 14, 2012, it conducted a 30-minute physical therapy initial evaluation

of and provided her with 45 minutes of physical therapy. A copy of the RehabCare report of these minutes is attached as Exhibit 57. In fact, the physical therapy initial evaluation of took longer than 30 minutes, and RehabCare provided her with less

than 45 minutes of physical therapy on that date. RehabCare further reported that, as of the 5day ARD for **a** it had provided her with a total of exactly 720 minutes of therapy (the bare minimum to achieve an Ultra High RUG). In fact, because RehabCare understated the length of the initial evaluation and overstated the amount of therapy provided to **a** on the day of her initial physical therapy evaluation, RehabCare provided less than 720 minutes of therapy to **a** as of the 5-day ARD, and the resulting Ultra High RUG claim for the first 14 days of **b** s care was false. Data reflecting that claim is included in Exhibit 5.

92. During the period from September 2, 2010, through August 8, 2013, RehabCare reported that 89% of its therapists' 1,365 initial evaluations at the Wingate at Beacon SNF took exactly 15 minutes. For example, RehabCare reported that, on October 14, 2011, it conducted a 15-minute physical therapy initial evaluation of and provided her with 60 minutes of physical therapy. A copy of the RehabCare report of these minutes is attached as Exhibit 58. In fact, the physical therapy initial evaluation of took longer than 15 minutes, and RehabCare provided her with less than 60 minutes of physical therapy on that date. RehabCare further reported that, as of the 5-day ARD for it had provided her with a total of exactly 720 minutes of therapy (the bare minimum to achieve an Ultra High RUG). In fact, because RehabCare understated the length of the initial evaluation and overstated the amount of therapy provided to on the day of her initial physical therapy evaluation, RehabCare provided less than 720 minutes of therapy to her as of the 5-day ARD, and the resulting Ultra High RUG claim for the first 14 days of s care was false. Data reflecting that claim is included in Exhibit 5.

93. Similarly, RehabCare management at the Citizens Care SNF often directed therapists there to report that initial therapy evaluations took only 15 minutes, and then to report,

falsely, that any additional time spent on an initial evaluation was supposedly time spent providing therapy. During the period from October 4, 2010, through September 25, 2013, RehabCare reported that 73% of its therapists' 1,456 initial evaluations at the Citizens Care SNF took exactly 15 minutes.

RehabCare's Kickback To Life Care Services

94. Consistent with the HHS-OIG guidance warning about the anti-kickback statute implications of a vendor supplying a customer with the free services of an employee, Kindred's Code of Conduct specifies that "Some examples of kickbacks, referrals and bribes may include ... providing or accepting free ... services among referral sources." A copy of Kindred's Code of Conduct is attached as Exhibit 75.

95. LCS, together with its affiliated entities, owned and/or operated approximately 126 Continuing Care Retirement Communities, many of which were SNFs providing rehabilitation therapy to residents under Medicare Part A. LCS was one of RehabCare's largest customers. Until approximately 2013, LCS operated Edgewood, a retirement community in North Andover, Massachusetts, that includes a SNF.

96. In 1999, LCS formed Care Purchasing Services, LLC ("CPS"), a purported group purchasing organization (*see* 42 C.F.R. 1001.952(j)) that coordinates purchases of goods and services by its members, which include LCS-operated facilities. Among other things, CPS identifies potential therapy providers and recommends particular therapy providers to its members. RehabCare is a CPS "preferred rehabilitation partner," and CPS members use RehabCare more often than any other contract therapy provider. (As of 2012, the LCS-operated SNFs served by RehabCare also reported, on average, higher percentages of patients in the Ultra High RUG category than did LCS-operated SNFs that used other therapy providers.) Between

2012 and mid-2014, approximately six LCS-operated SNFs contracted with RehabCare to provide therapy services.

97. On January 17, 2011, Colleen Jones, RehabCare's Vice President of Operations, met with CPS's senior executive, Kevin Meyer, at CPS's office in Delray Beach, Florida. Three days later, Mr. Meyer sent Ms. Jones an e-mail stating, in part: "I wanted to drop you a note to confirm that if you decide to bring on a dedicated rep for LCS / Care Purchasing and want to place them in the Delray office I think it would be great for you[r] business. . . . They would become part of LCS / CPS." A copy of this e-mail is attached as Exhibit 76. Even though the proposed "rep" ostensibly would be an employee of RehabCare, not of LCS or CPS, Ms. Jones responded by asking Mr. Meyer to send "a list of duties that I can use to write a job description." *See id.* Mr. Meyer then proposed that the new employee's duties include various tasks that would serve CPS, rather than RehabCare, including: "Track our GPO fees," "Track utilization," "Track and update our sales pipeline tracking spreadsheet." *See id.* Shortly after this e-mail exchange, RehabCare hired Jerry Novickas to work in CPS's Delray Beach office.

98. Mr. Novickas was skilled with Microsoft Office computer applications. Once he was installed at CPS, Mr. Novickas performed many computer-related tasks that CPS employees otherwise would have had to perform. RehabCare was well aware that Mr. Novickas was performing these tasks for CPS, as evidenced by the following:

In his self-evaluation for 2011, Mr. Novickas reported to his nominal RehabCare boss, Jeffrey Pickering, that "I offered my desktop application expertise and training skills with all of the CPS and LCS staff in the building. I worked closely with Kevin [Meyer]'s Administrative Assistant, remote [business directors] and those with offices in Delray, and as needed helped many of the CPS-LCS staffers with Excel spreadsheets, PowerPoint and Word projects and answered their questions." He elaborated that these efforts "built a high level of trust that has opened many doors to information and expect will engage even more in the future." A copy of this self-evaluation, including the cover e-mail, is attached as Exhibit 77.

- In an e-mail dated February 1, 2013, Mr. Novickas told his nominal boss, Jeffrey Pickering, that "I have been helping Kevin [Meyer of CPS] put his presentation together for their corporate LCS meeting next week." A copy of this e-mail is attached as Exhibit 19.
- In an e-mail dated February 5, 2013, Mr. Novickas told Ms. Jones that "Meredith [Mull of CPS] asked me to create a tracking report (attached) for all the LCS locations for RUGS and patient count by [CPS District Operations Manager]." A copy of this e-mail is attached as Exhibit 20.
- In an e-mail dated March 27, 2013, Mr. Novickas told Ms. Jones and Mr. Pickering that he "[w]as in a meeting yesterday on a new CPS clinical brochure LCS-CPS is prepping for future trade shows." A copy of this e-mail is attached as Exhibit 46.
- In an e-mail dated May 13, 2013, Mr. Novickas told Ms. Jones that "Meredith [Mull of CPS] asked me to gather and compile some performance data for ALL the LCS . . . sites [w]here CPS has a therapy vendor," and he attached a copy of the report he compiled from this data. A copy of this e-mail is attached as Exhibit 73.
- In an e-mail dated August 27, 2013, Mr. Novickas told Ms. Jones that "I was training Meredith [Mull of CPS] on Excel this morning." A copy of this e-mail is attached as Exhibit 72.
- In an e-mail dated November 1, 2013, Ms. Jones reported to one of her RehabCare colleagues that "Jerry [Novickas] does a lot of things for Jeff [Pickering] in sales and a lot of things for CPS, actually." A copy of this e-mail is attached as Exhibit 62.
- 99. Mr. Novickas provided sworn testimony explaining that he and RehabCare had

hoped that, by helping CPS with non-RehabCare tasks, CPS would help RehabCare secure

additional business with CPS members:

- Q. In other words, you hoped that these tasks you were doing at CPS would lead to CPS recommending or putting in a good word for RehabCare to its members?
- A. Yes.
- Q. With regard to these sorts of tasks, were you in touch with your RehabCare contacts about doing these things?

- A. Yes. I would, on phone calls with Colleen [Jones] or Jeff [Pickering] I would mention I've been asked to do this and asked to do that.
- Q. How did they respond?
- A. Sounds good.
- Q. Did they agree with you that these sorts of tasks could help RehabCare with CPS's members?
- A. Yes.
- * * *
- Q. Do you recall ever discussing with one of your contacts at RehabCare that you were helping [CPS] employees with computer programs?
- A. Yes.
- Q. Do you remember their response?
- A. If it's going to help us get more opportunities to bid, yes. I mean, okay.

Copies of the transcript pages from which these excerpts are taken are included in Exhibit 31 at

pages 41-42 and 70.

- 100. Mr. Novickas testified that CPS employees were receptive to such overtures:
- Q. Can you explain to me in practice how your helping a CPS employee with a computer program could help RehabCare get opportunities to bid?
- A. Well, they would see us as partner rather than just a vendor, and I would often say as part of one of these training sessions, you know, who are you going, what communities are you going to be visiting soon? You know, can you mention RehabCare and try and get our foot in the door?
- Q. How would the [CPS employees] respond to that?

* * *

A: They would be open to that.

Id. at 70-71.

101. On September 18, 2012, Ms. Mull of CPS asked Ms. Jones if RehabCare was

"concerned about Jerry [Novickas] and the[] fact he is paid for by [RehabCare]." Ms. Jones responded: "Oh no. Not at all. Jerry is very helpful. We just want 'credit' in the RFI process because of the investment. He does a # of things for CPS." A copy of this e-mail exchange is attached as Exhibit 22. The "RFI process" referenced by Ms. Jones stemmed from a 2012 request by CPS to therapy providers for information concerning their capabilities of serving CPS members. CPS used this information in formulating recommendations on therapy providers to its members.

102. As CPS conducted its RFI process with RehabCare and other therapy vendors, dozens of CPS member facilities, including a number of LCS-operated SNFs, evaluated therapy vendors and executed new therapy contracts with RehabCare. Examples of claims that these LCS-operated and RehabCare-served SNFs submitted to Medicare are attached in Exhibit 5.

Count I: False or Fraudulent Claims

(31 U.S.C. § 3729(a)(1)(A); previously 31 U.S.C. 3729(a)(1))

103. Plaintiff United States repeats and realleges each allegation in each of the preceding paragraphs as if fully set forth herein.

104. During the period from January 1, 2009, through September 30, 2013, the defendants knowingly caused the presentation of false or fraudulent claims for payment or approval, in violation of the False Claims Act, 31 U.S.C. § 3729(a)(1)(A), specifically, claims for payment to Medicare Part A for unreasonable, unnecessary, or unskilled therapy, or for therapy that was not provided.

105. By virtue of the false or fraudulent claims defendants knowingly caused to be presented, the United States has suffered actual damages and is entitled to recover treble damages plus a civil monetary penalty for each false claim.

<u>Count II: False Statements</u> (31 U.S.C. § 3729(a)(1)(B); previously 31 U.S.C. 3729(a)(2))

106. Plaintiff United States repeats and realleges each allegation in each of the preceding paragraphs as if fully set forth herein.

107. During the period from January 1, 2009, through September 30, 2013, the defendants knowingly made, used, or caused to be made or used false records or statements, including false MDS forms, material to false or fraudulent claims, in violation of the False Claims Act, 31 U.S.C. § 3729(a)(1)(B).

108. By virtue of the false records or statements defendants made, used, or caused to be made or used, the United States has suffered actual damages and is entitled to recover treble damages plus a civil monetary penalty for each false claim.

Count III: False Claims Resulting From Kickbacks (31 U.S.C. § 3729(a)(1)(A); previously 31 U.S.C. 3729(a)(1))

109. Plaintiff United States repeats and realleges each allegation in each of the preceding paragraphs as if fully set forth herein.

110. As a result of RehabCare's kickbacks to induce LCS and CPS to purchase, order, or recommend or arrange for the purchasing or ordering of RehabCare's services, in violation of the federal anti-kickback statute, 42 U.S.C. § 1320a-7b(b)(2), all of the claims RehabCare presented or caused to be presented to Medicare by LCS-operated SNFs that contracted with RehabCare between 2012 and mid-2014 are false or fraudulent. Accordingly, RehabCare knowingly presented or caused to be presented false or fraudulent claims for payment or approval in violation of 31 U.S.C. § 3729(a)(1)(A).

111. By virtue of the false or fraudulent claims RehabCare knowingly caused to be presented, the United States has suffered actual damages and is entitled to recover treble damages plus a civil monetary penalty for each false claim.

Count IV: Unjust Enrichment

112. Plaintiff United States repeats and realleges each allegation in each of the preceding paragraphs as if fully set forth herein.

113. During the period from January 1, 2009, through September 30, 2013, by virtue of causing claims to be submitted to Medicare for unreasonable, unnecessary, or unskilled services, or for therapy that was not provided, the defendants obtained portions of inflated payments from the United States to which they were not entitled. Thus, the defendants were unjustly enriched at the expense of the United States in such amounts to be determined at trial.

Count V: Conversion

114. Plaintiff United States repeats and realleges each allegation in each of the preceding paragraphs as if fully set forth herein.

115. During the period from January 1, 2009, through September 30, 2013, by virtue of the acts described, and specifically by causing the submission of claims and obtaining payment, directly or indirectly, for rehabilitation therapy services that were unnecessary, unreasonable, or unskilled, that was not provided, or that otherwise failed to meet Medicare criteria for coverage and payment, defendants have appropriated the United States' property for their own use and benefit, and have exercised dominion of such property in defiance of the United States' rights.

116. Defendants are, therefore, liable to the United States for actual damages in an amount to be determined at trial.

PRAYER FOR RELIEF

WHEREFORE, the United States demands and prays that judgment be entered in favor of the United States as follows:

1. On the First, Second, and Third Counts under the False Claims Act, for the amount of the United States' damages, trebled as required by law, and such civil penalties as are required by law, together with all such further relief as may be just and proper.

2. On the Fourth Count for unjust enrichment, for the damages sustained and/or amounts by which defendants were unjustly enriched or amounts which defendants retained from reimbursements paid by the United States to which they were not entitled, plus interest, costs, and expenses.

3. On the Fifth Count for conversion, for the damages sustained by the United States in an amount to be determined at trial, plus interest, costs, and expenses.

4. All other relief as may be required or authorized by law and in the interests of justice.

Dated: January 11, 2016

BENJAMIN C. MIZER Principal Deputy Assistant Attorney General

MICHAEL D. GRANSTON ANDY J. MAO CHRISTELLE KLOVERS ROHITH V. SRINIVAS Attorneys, Civil Division United States Department of Justice P.O. Box 261, Ben Franklin Station Washington, D.C. 20044 Tel: (202) 305-3656 christelle.klovers@usdoj.gov Respectfully submitted,

CARMEN M. ORTIZ United States Attorney

Of SL

GREGØ SHAPIRO (BBO No. 642069) PATRICK M. CALLAHAN (BBO No. 648173) Assistant United States Attorneys United States Attorney's Office 1 Courthouse Way, Suite 9200 Boston, MA 02210 Tel: (617) 748-3366 gregg.shapiro@usdoj.gov